ISSN 2228-7701

# Online Journal of Animal and Feed Research



An International Peer-Reviewed Journal which Publishes in Electronic Format

Volume 3, Issue 5, Sep 2013



### Online J. Anim. Feed Res., Volume 3, Issue 5: pp. 197-215; Sep 2013

#### Editorial team of OJAFR:

Administrator Saeid Chekani Azar, Department of Animal Science, Faculty. Veterinary Medicine, Atatürk University, Erzurum, TURKEY (PhD, Physiology – Animal Behavior) Managing Editor Alireza Lotfi, Department of Animal Science, Islamic Azad University, Shabestar, IRAN (PhD, Physiology – Non Ruminants) Editor-in-Chief Habib Aghdam Shahryar, Department of Animal Science, Islamic Azad University, Shabestar, IRAN (Assistant Prof., Nutrition - Non Ruminants) Executive Editor Mehrdad Ehsani-Zad, MA in TEFL, Islamic Azad University, Takestan Branch, Takestan, IRAN Editorial Board (A-Z)

#### Section Editors (SE)

Ahmad Yildiz, Dep. Animal Science and Production, Facult. Vet. Med., Atatürk University, Erzurum, TURKEY Ph.D., Associate Prof., Nutrition - Ruminants Akbar Taghizadeh Dep. Anim. Sci., Tabriz University, Tabriz, IRAN Ph.D. Associate Prof., Nutrition - Ruminants Ali Halajian Dep. Biodiversity, School of Molecular and Life Sciences, Faculty of Science and Agriculture, University of Limpopo, SOUTH AFRICA Ph.D. D.V.M., Professor of Parasitology Ali Nobakht Dep. Anim. Sci., I.A.U., Maragheh, IRAN Ph.D., Assistant Prof., Nutrition - Non-Ruminants Alireza Ahmadzadeh, Dep. Anim. Sci., I.A.U., Shabestar, IRAN Ph.D., Assistant Prof., Biometry - Plant Breeding (Biotechnology Alireza Lotfi, Dep. Anim. Sci., I.A.U., Shabestar, IRAN ood Science and Technology Ekrem LAÇİN, Dep. Animal Science and Production, Facult. Vet. Med., Atatürk University, Erzurum, TURKEY Ph.D., Associate Prof., Nutrition - Non-Ruminants Fikret Celebi Dep. Physiology, Facult. Vet. Med., Atatürk University, Erzurum, TURKEY Ph.D., Prof., Physiology and Functional Biology of Systems Isaac Karimi Department of Basic Sciences, School of Veterinary Medicine, Razi University, IRAN DVM, DVSc, Assistant Prof., Veterinary Physiology Hamid Mohammadzadeh Department of Animal Science, Faculty of Agriculture, University of Tabriz, Tabriz, IRAN Ph.D., Assistant Prof., Nutrition - Ruminants, Silage and silage additives, Carbohydrate fermentation, Microbial diversity in rumen and feces, on-forage fiber sources, By-products Manish Kumar Society of Education (SOE), India Prof. Dr. Pharmacolo oav. Ethnomedicine Hamid Reza Gheisari Academic staff, Dep. Food Hygiene, School of Vet. Med., Shiraz Univ., Shiraz, IRAN Ph.D., Assistant Prof., Bio istics, Vet. Epidemiology, Food microbiology, Food chemistry and Meat Science. Dairy Science Hazim Jabbar Al-Daraji, University of Baghdad, College of Agriculture, Abu-Ghraib, Baghdad, IRAQ PhD, Professor of Avian Reproduction and Physiolgy John Cassius Moreki Ph.D., Department of Animal Science and Production, Botswana College of Agriculture, Gaborone, BOTSWANA Nutrition - Non-Ruminants, Breeders, Nutritive value and utilization of feeds, Livestock managemer

#### Mohammed Yousuf Kurtu Animal Sciences Department, Haramaya University, Dire-Dawa, ETHIOPIA Associate Prof., A Khalid Mohammed Elamin Osman Department of Animal breeding, Faculty of Animal Production, University of Gezir, Ph.D., Assistant Prof., Non-Ruminants, Genetics and Animal breeding, Mathematical models, analytical and experimental methods of feed aluation. Animal-feed interactions. Naser Maheri Sis, Dep. Anim. Sci., I.A.U., Shabestar, IRAN Ph.D., Assistant Prof., Nutrition - Ruminants, Nutritive Value, Utilization of Feeds Nilüfer SABUNCUOĞLU ÇOBAN, Dep. Animal Science and Production, Facult. Vet. Med., Atatürk University, Erzurum, TURKEY Ph.D., Associate Prof., Animal Hygiene, Physiology, Animal Welfare Osman Erganis, Dep. Microbiology, Facult. Vet. Med., Selcuk University, Konya, TURKEY Ph.D., Prof., Food Safety, Physiology and Functional Biology of Systems Ömer ÇOBAN, Dep. Animal Science and Production, Facult. Vet. Med., Atatürk University, Erzurum, TURKEY Ph.D., Associate Prof., Nutrition - Ruminants Paola Roncada Department of Veterinary Medical Sciences, Facult. of Veterinary Medicine, University of Bologna, ITALY Ph.D., Associate Prof., Veterinary Pharmacology and Toxicology, Pharmacokinetics, Residues of mycotoxins in feed, in food and in food species, Residue depletion studies Saeid Chekani Azar, Dep. Anim. Sci., Facult. Vet. Med., Atatürk University, Erzurum, TURKEY Dep. Anim. Sci., Islamic Azad University (I.A.U.), Shabestar, IRAN siology, Human Health and Well-Being, Shahin Eghbal-Saeid, Dep. Anim. Sci., I.A.U., Khorasgan (Isfahan), IRAN Ph.D., Assiociate Prof., Animal Genetics and Breeding Tohid Vahdatpour, Dep. Physiology, Facult. Vet. Med., I.A.U., Shabestar, IRAN Ph.D. Physiology and Functional Biology of Systems Vassilis Papatsiros Dep. Medicine (Porcine Medicine), Faculty of Veterinary Medicine, University of Thessaly, Trikalon str 224, GR 43100, GREECE Animal and Feed interactions Valiollah Palangi, Dep. Anim. Sci., Islamic Azad University (I.A.U.), Maragheh, IRAN Wafaa Abd El-Ghany Abd El-Ghany, Poultry and Rabbit Diseases Department, Faculty of Veterinary Medicine, Cairo University, Giza, EGYPT PhD, Assiociate Prof., Poultry and Rabbit Diseases Zohreh Yousefi Faculty of Biological Sciences, Shahid Beheshti University, Tehran, IRAN Botanical Biosystematic (MSc), Plant Genetic (PhD student) Wesley Lyeverton Correia Ribeiro Medicine, State University of Ceará, Av. Paranjana, 1700, Fortaleza, BRAZIL MSc, DVM, Animal Health, Veterinary Parasitology, and Public Health, Animal welfare and Behavior, College of Veterinary Deputy Section Editors (DSE, Reviewers) Arda Yildirim Department of Animal Science, Faculty of Agriculture, Gaziosmanpasa University, 60240 Tokatö TURKEY Ph.D., Assistant Prof., Animal Science, Nutrition-non Ruminants, Breeding, Nutritive Value, Utilization of Feeds Behzad Shokati Department of Agronomy and Plant Breeding, Faculty of Agriculture, University of Maragheh, Maragheh, IRAN Iture: Environment, Nutritive value and utilization of feeds FARHAD AHMADI Dep. Anim. Sci., I.A.U., Shabestar, IRAN Applied particles of Nanosilver in poultry production, Additives, Immune system, Nutrient digestibility on-non Ruminant Ferdaus Mohd. Altaf Hossain Sylhet Agricultural University, Bangladesh; not shah Jalal University of Science & Technology, BANGLADESH D.V.M. Immunology, Poultry Science, and Public Health Ibrahim Bushara Mohammed Ibrahim Animal Production Department, Faculty of Agricultural Sciences, Dalanj University, non Ruminants, Nutritive Value, Utilization of Feeds nimal Mutaz Saeed Babiker Mahmoud Dep. Poult. Prod., Facult. Anim. Prod., University of Gezira, Murtada Babiker Mohamed Elemam Department of Animal Production, Faculty of Agriculture and Natural Resources, University of Kassala, P.O. Box 12, New Halfa, SUDAN. Ph.D. Nutrition - Ruminants (Ruminant Nutrition, Microbes and Physiology) Navid Hosseini Mansoub, Dep. Anim. Sci., I.A.U., Maragheh, IRAN DVM. Raga Mohamed Elzaki Ali Dep. Rural Economics and Development, Faculty of Animal production- Managil, University of Gezira, Ph.D., Assistant Prof., Animal-feed interactions, Nutritive value and utilization of feeds Peter Asiedu Council for Scientific and Industrial Research (CSIR), Animal Research Institute (ARI), Box AH 20, Achimota-Accra, GHANA M.Phil., Animal Nutrition and Management Shahin Hassanpour Dep. Physiology, Facult. Vet. Med., I.A.U., Shabestar, IRAN

Physiology and Functional Biology of Systems Terry Ansah Ph.D. student, University for Development Studies-Ghana and Harper Adams University College, UNITED KINGDOME Nutrition - Ruminants Yadollah Bahrami, Dep. Anim. Sci., I.A.U., Khorasgan (Isfahan), IRAN Ph.D. Student, Nutrition - Non-Ruminants Tarlan Farahvash Dep. Anim. Sci., I.A.U., Khorasgan (Isfahan), IRAN Tarbiat Modares University, Tehran, IRAN Ph.D. Student, Animal Genetic and Breeding

# Table of Contents, 25 Sep, 2013

Research Title / Graphical Abstract	Article Information / Abstract	Download
Forage species availability, preference and grazing behaviour of Muturu and Zebu cattle in Asaba, Delta State, Nigeria <i>State</i> , Nigeria <i>Muturu</i> <i>Muturu</i> <i><u>Kuturu</u> <u><i>Kuturu</i> <i><u>Kebu</u></i></u></i>	Original Research, C39 pii: S222877011300039-3 Udeh I, Isikwenu JO and Obika GC. Online J. Anim. Feed Res., 3(5): 197-201, 2013. ABSTRACT: The objectives of this study were to identify the forage species available, species preference and to compare the grazing behaviour of Muturu and Zebu cattle under semi intensive system of management in Delta State University, Asaba Campus, Asaba Nigeria. Eleven cattle made up of one bull and ten cows each of Muturu and zebu were used for the study. There were five grazing areas. The total number of plant species, their population density and the most significant forage species preferred by the cattle were noted by the use of the quadrat method. Seventeen forage species were classified comprising twelve grasses, two legumes, two shrubs and one tree, which formed most of their food. Among the forage species identified, panicum maximum, grass specie was the most preferred and incidentally the widest spread forage in the area. Zebu significantly (P<0.05) bites more than muturu on ellusine indica, axonopus compressus, imperata cylindrica cynodon polystachus, centrosema pubescen and aspilla Africana. Muturu cattle showed significantly (P<0.05) greater preference for sida acuta and tridax procumbens than zebu. Zebu cattle spent significantly (P<0.05) more time on resting, courtship behaviour, brushing of the body and digging of soil than Muturu. Muturu cattle spent significantly (P<0.05) more time on playing and bullying than zebu. The finding in this study will be useful in the establishment of pastures and grazing management of muturu and zebu cattle in this ecological zone of the country. Key words: Cattle, Plant Species, Population Density, Preference, Time Spent	Watch
Effect of within herd environmental factors on milk, fat and protein yields in red Dane cattle in Zimbabwe	Original Research, C40 pii: S222877011300040-3 Nyamushamba G. B, Halimani T. E, Imbayarwo-Chikosi V.E, Tavirimirwa B and Zishiri O.T. Online J. Anim. Feed Res., 3(5): 202-204, 2013. ABSTRACT: A study was carried out to establish within herd environmental factors affecting milk yield, butterfat and protein in Zimbabwean Red Dane cattle. 305-day lactation records were obtained from the Livestock Identification Trust (LIT) containing herds with cows that calved from 2004 to 2009. A General Linear Model (GLM) procedure of the Statistical Analysis System version 9.1.3 was used to determine the effect environmental factors on milk yield and composition. Age at calving fitted as covariates, the effect of calving interval and herd-year-season were analysed. Milk yield, fat and protein content obtained increased with an increase in calving interval. It is thus important to pre-adjust data for these environmental factors when carrying out genetic evaluations of production traits in dairy cattle. Key words: Environmental Factors, Herd-Year-Season, Calving Interval, Age at Calving	Watch Online
Responses of albino rats to high rice bran diets: effects of type of rice bran and level of X-Zyme™ (An Exogenous Enzymes + Probiotics Feed Additive)	Original Research, C41 pii: S222877011300041-3           Okai D. B., Boateng M., Armah W. N. L. and Frimpong Y. O. Online J. Anim. Feed Res., 3(5): 205-209, 2013.           ABSTRACT: The experiment was conducted to determine the effects of high (60%) rice bran-based diets with rice brans of different qualities (Type A-poor and Type B- good) and 2 levels of X-zyme <sup>TM</sup> (an exogenous enzymes+probiotics feed additive) on the growth performance and carcass characteristics of albino rats. Thirty albino rats were randomly allotted to five dietary treatments, T1 (maize-based, Control), and four other diets containing rice bran with differing quality (A and B) plus X-zyme <sup>TM</sup> at two levels (250 and 500mg/kg) labeled: T2 (Type A RB+250mg X-zyme <sup>TM</sup> per Kg feed), T3 (Type A RB+500mg X-zyme <sup>TM</sup> per Kg feed), T4 (Type B RB+250mg X-zyme <sup>TM</sup> per Kg feed) and T5 (Type B RB+500mg X-zyme <sup>TM</sup> per Kg feed). There were 6 rats on each treatment, housed individually in plastic cages and each rat served as a replicate. Feed and water were provided ad libitum and their growth performance monitored for 28 days after which the rats were euthanized for carcass measurements. Data collected showed significant (P<0.05) differences in weight gain, feed intake, feed efficiency and the feed cost per 100g gain with better growth performance trends for treatments T1 (Control), T4 and T5 (Type B rice bran). Also, there were significant differences in the weights of kidneys, liver, lungs, heart and the empty stomach. It was concluded that, the composition of agro industrial by-products such as rice bran may have an effect on how efficiently they are utilized by monogastric farm animals even when some nutrient releasing and growth promoting feed additives have been added. Key words: Exogenous Enzymes, High Levels, Probiotics, Quality, Rice Bran.	Watch
Nutritional evaluation of processed mango <i>(Mangifera indica -</i> Kent) seed kernel meal as replacement for maize in the diet of growing crossbred rabbits	Original Research, C42           pii: S222877011300042-3           Shittu M. D., Olabanji R.O., Ojebiyi O.O., Amao O.A. and Ademola S.G.           Online J. Anim. Feed Res., 3(5): 210-215, 2013.           ABSTRACT: A study was conducted to investigate the effect of different inclusion levels of sun-dried and parboiled mango seed kernel meal in diets of growing rabbits. Thirty crossbred male rabbits of between 6-8 weeks old with average initial weight of between 630.70g-646.36g were used. Five diets were formulated to contain 0 (control) 10 and	

20% sun-dried mango seed kernel meal (SMSKM) and 10 and 20% parboiled mango seed kernel meal (PMSKM) substituted for maize of the control diet. The rabbits were randomly divided in to five groups of six rabbits each with each rabbit serving as replicate in a complete randomized block design experiment. Feed and water were offered ad libitum. The response criteria shows that the average daily feed intake ranged from 63.51 to 71.57g for all the five diets. Effects of dietary treatments on weight gain and feed conversion ratio were not significant (P>0.05). The relative weights of the organs examined (liver, spleen, heart, testis, lung, kidney) were not significantly (P>0.05) different across dietary treatments. The feed cost/ kg reduced significantly (P<0.05) as the levels of inclusion of MSKM increased. It was concluded that SMSKM and PMSKM can be included up to 20% level in growing rabbit rations without adverse effect on growth performance and carcass characteristics of growing rabbits. Mango seed kernel used in this study is of no direct value for man hence its utilization as a feed ingredient will lower feed cost and encourage increased production of meat and by implication availability of more animal protein to the populace. <b>Key words:</b> Mango Seed Kernel Meal, Parboiled, Crossbred Rabbits, Performance, Carcass Characteristics	

### **※** Join OJAFR Team

**Online Journal of Animal and Feed Research (OJAFR)** is published in Iran. As an international journal we are always striving to add diversity to our editorial board and operations staff. Applicants who have previous experience relevant to the position they are applying for may be considered for more senior positions (Section Editor, SE) within OJAFR. All other members must begin as Deputy Section Editors (DSE) before progressing on to more senior roles. Editor and editorial board members do not receive any remuneration. These positions are voluntary.

If you are currently an undergraduate, M.Sc. or Ph.D. student at university and interested in working for OJAFR, please fill out the application form below. Once your filled application form is submitted, the board will review your credentials and notify you within a week of an opportunity to membership in editorial board.

If you are Ph.D., assistant, associate editors, distinguished professor, scholars or publisher of a reputed university, please rank the mentioned positions in order of your preference. Please send us a copy of your resume (CV) or your <u>Live DNA</u> or briefly discuss any leadership positions and other experiences you have had that are relevant to applied Animal and Feed Researches or publications. This includes courses you have taken, editing, publishing, web design, layout design, and event planning.

If you would like to represent the OJAFR at your university, join our volunteer staff today! OJAFR representatives assist students at their university to submit their work to the OJAFR.

You can also, registered as a member of OJAFR for subsequent contacts by email and or invitation for a honorary reviewing articles.

Contact us at editors@ojafr.ir or editorojafr@gmail.com

Download OJAFR Application Form:



#### Please contact

For your questions or comments about OJAFR with administrator By Email: schekani@gmail.com

For submission of your work, cooperating and recommendations with OJAFR's managing editor By Email: editors@ojafr.ir

For Editorial and Author Enquiries Editor-in-Chief (Email): h\_a\_shahryar@yahoo.com

Editorial Boards (Email): editors@ojafr.ir



#### **Scienceline Publication**

In Turkey (Office): Atatürk University, Yakutiye/ Aziziye, P.O.BOX 25010/25100, Erzurum City/Province, TURKEY In Iran: PO BOX 551 (Goddusi Street), <u>Maragheh</u>, East Azerbaijan Province, IRAN Telephone: Turkey: +905387708824, Iran: +989144207713 Fax: +90 421 222 3950 Email: <u>administrator@science-line.com</u>, <u>scil.publishing@gmail.com</u>

Volume 3, Issue 5: 197-201 (2013)



# FORAGE SPECIES AVAILABILITY, PREFERENCE AND GRAZING BEHAVIOUR OF MUTURU AND ZEBU CATTLE IN ASABA, DELTA STATE, NIGERIA

I. UDEH\*, J. O. ISIKWENU and G. C. OBIKA

Department of Animal Science, Delta State University, Asaba Campus, Delta State, Nigeria \*E-mail: drudeh2005@yahoo.com

ABSTRACT: The objectives of this study were to identify the forage species available, species preference and to compare the grazing behaviour of Muturu and Zebu cattle under semi intensive system of management in Delta State University, Asaba Campus, Asaba Nigeria. Eleven cattle made up of one bull and ten cows each of Muturu and zebu were used for the study. There were five grazing areas. The total number of plant species, their population density and the most significant forage species preferred by the cattle were noted by the use of the quadrat method. Seventeen forage species were classified comprising twelve grasses, two legumes, two shrubs and one tree, which formed most of their food. Among the forage species identified, panicum maximum, grass specie was the most preferred and incidentally the widest spread forage in the area. Zebu significantly (P<0.05) bites more than muturu on ellusine indica, axonopus compressus, imperata cylindrica cynodon polystachus, centrosema pubescen and aspilla Africana, Muturu cattle showed significantly (P<0.05) greater preference for sida acuta and tridax procumbens than zebu. Zebu cattle spent significantly (P<0.05) more time on resting, courtship behaviour, brushing of the body and digging of soil than Muturu. Muturu cattle spent significantly (P<0.05) more time on playing and bullying than zebu. The finding in this study will be useful in the establishment of pastures and grazing management of muturu and zebu cattle in this ecological zone of the country.

Key words: Cattle, Plant Species, Population Density, Preference, Time Spent

#### INTRODUCTION

Forages are source of food for ruminants. The ruminant digestive system is designed to utilize non starch polysaccharides (NSPS) for the majority of the energy need of the animal. The availability of forage species vary from one place to another. This difference in forage species availability underscores the need to identify the various forage species available in an area which could be useful in pasture establishment. Cattle vary substantially in their ability to harvest and digest forages (Launchbaugh and Hunt, 2001). Making efficient use of existing forage resources can therefore be done by selecting the species and breed of animal that has the natural ability to eat the available forage (Launchbaugh and Hunt, 2001). Forage acceptability by animals on pasture or zero grazing conditions is a function of forage palatability and forage morphology (Komwihangilo et al., 2007). Palatability reflects the animal's preference of one forage specie to another based on the ability of the forage to satisfy the animal's nutritional needs. Forage preference involves proportional choice of one plant specie from among two or more species and is commonly behavioral. Herbivoures vary in their choice or preference of one forage specie to another. It is also believed that feeding behaviour patterns varies according to breed within each specie of animal (Paggot, 1992). Muturu are short horned cattle distributed all over the rainforest zone of Africa (Nweze, 2006). The cattle are indigenous to south eastern states of Nigeria. It is the smallest cattle breed known with height at withers of 95cm for the male and 88cm for the female (Maule, 1990). In south eastern Nigeria the muturu is usually black or black and white. The breed is reported to be trypanotolerant and has significant cultural values (Adeneji, 1983). The zebu cattle are believed to have originated from south west Asia and are found in northern ecological zone of Nigeria. They are usually red or grey in colour, have loose skin, large ears and humps above their shoulders. They have large horns and are highly heat tolerant. They are believed to be less trypanotolerant compared to the muturu. Understanding the forage species available and the grazing behaviour of these two traditional breeds of cattle will help in establishing pastures for these animals. The specific objectives of this research were as follows.

- **1**. To identify the forage species available in the grazing area and their population density.
- 2. To determine the forage preference of zebu and muturu.
- 3. To compare their grazing behaviour.

197 To cite this paper: Udeh I, Isikwenu JO and Obika GC. 2013. Forage species availability, preference and grazing behaviour of Muturu and Zebu cattle in Asaba, Delta State, Nigeria. Online J. Anim. Feed Res., 3(5): 197-201. Scienceline/Journal homepages: http://www.science-line.com/index/; http://www.ojafr.ir

#### MATERIALS AND METHODS

#### **Experimental site**

The study was conducted at Delta State University farm, Asaba Campus. The study area lies between latitude 4 ° N 10 ° N and longitude 6 ° N 8 ° N in Oshimili south local government area of Delta State. Annual rainfall was 1505-1849mm, mean annual temperature 28.6 ° C, relative humidity 69-80% and monthly sunshine of about 4.8bars (NIMET, 2006).

#### **Experimental animals**

The experimental animals comprised 10 cows and 1 bull each of muturu and zebu reared under semiintensive system of management at Delta State University farm, Asaba Campus in the southern guinea savannah ecological zone of Nigeria. The age of the animal as ascertained from dentition ranged 2-3 years. The animals were allowed to graze on available pasture from 8am-2pm daily, after which they returned to their pen and supplementary feed provided for them.

#### **Experimental procedures**

The grazing activities of the animals were monitored daily from the hours of 8am-2pm from August 2011 to October 2011. Grazing observation involves following and monitoring the animals during grazing. The observations include plant species chosen by the cattle and their grazing behaviour.

#### Forage specie availability

The different forage species available were determined by the use of quadrat method, where the different grazing area located at different areas were measured (Odo et al., 2001). The size of the first grazing area was  $4000m^2$  and the second measured  $3000m^2$ , the third  $5000m^2$ , fourth  $9000m^2$  and the fifth  $9000m^2$ . Each of the measured area was further divided into five equal parts. All the plant species intercepted by the tape were identified. A wooden quadrat of  $1m^2$  was thrown randomly from any standing point at any direction. Ten throwing were made at different sides of each measured area and the different plant species occurring in each throw were identified, enumerated and recorded. Trees, grasses, legumes and shrub occurring within the quadrat were identified, counted and recorded. The total plant species were calculated. The method used to calculate the population density for each plant species was described by Odo et al. (2001) as follows:

Population density of specie A= Number of times specie A occurred divided by the area.

#### Number of bites and time spent on individual specie

The method used to observe forage preference involved close observation of randomly selected focal animal (one at a time) as they grazed with others (Osolo et al., 1994). A bite was taken as the act of breaking or picking up a piece of forage (Osolo et al., 1994; Odo et al., 2001). The time spent by the animal feeding on one species of plant without walking one full step was estimated in seconds and recorded (Osolo et al., 1994). The animals were grazed in different areas and a different individual was randomly selected for observation one at a time.

#### **Statistical Analysis**

The data collected on the number of bites, the time spent for each forage specie and the grazing behaviour of the two breeds of cattle were subjected to t-test (SPSS, 2007).

#### RESULTS

The numbers of forage species available in the study area as well as their relative density expressed as number of plants per 3000m2 are shown in Table 1. Seventeen plant species were identified comprising 12 grasses, 2 legumes, 2 shrubs and one tree. The five most wide spread forage species in the study area were panicum maximum, axonopus compressus, ellusine indica, amaranthus spinosus and commelina nudiflora. The least noticeable forage specie in the area was chromoleana odurata. Table 2 presents the mean ± se of number of bites per second while table 3 shows the mean time spent on each forage specie by zebu and muturu cattle. Table 2 shows that panicum maximum was the most preferred forage specie by zebu and muturu followed by ellusine indica, axonopus compressus, penisetum purpurem and imperata cylindrica in that order. Incidentally, the most preferred forage was the most abundant in the grazing area. Significant (P<0.05) differences were observed between muturu and zebu in the number of bites and the time spent on each forage specie. Zebu cattle bite significantly (P<0.05) more than muturu on ellusine indica, axonopus compressus, imperata cylindrica, cynoden polystachus, aspilla Africana and ageratum conizoides. Muturu cattle showed significantly (P<0.05) greater preference for sida acute and tridax procumbens than zebu. Pueria phasioloide, chromolaene odurata and talinum trangulare were not eaten by the animals. Both breeds of cattle graze a minimum of five hours daily and grazed thoroughly for the first one hour before carrying out some of the grazing behaviours shown in table 4. There were significant (P<0.05) differences in time spent by zebu and muturu cattle in carrying out all the observed grazing behaviours. Zebu spent significantly (P<0.05) more time in resting, brushing of the body, digging of soil and courtship behaviour than muturu. On the other hand, muturu spent significantly (P<0.05) more time on playing and bullying than zebu.



Forage species	Total frequency	Plants/ 3000m <sup>2</sup>
Grass species		
Panicum maximum	1737 ± 34.74	0.579
Axonopus compressus	<b>817 ± 16.34</b>	0.273
Ellusine indica	629 ± 12.58	0.209
Amaranthus spinosus	524 ± 10.48	0.175
Commelina nudiflora	$300 \pm 6.00$	0.100
Pennisetum purpureum	140 ± 2.80	0.047
Aspilla Africana	<b>131 ± 2.63</b>	0.045
Tridax procumbens	127 ± 2.54	0.042
Cynodon polystachus	89 ± 1.73	0.029
Ageratum conizoides	67 ± 1.34	0.022
Imperata cylindrica	<b>13 ± 0.26</b>	0.004
Talinum triangualre	3 ± 0.06	0.001
Legume species		
Centrosema pubescens	<b>184 ± 3.60</b>	0.061
Pueria phasioloide	<b>21 ± 0.42</b>	0.007
Shrub species		
Sida acuta	143 ± 2.86	0.048
Chromolaena odurata	2 ± 0.04	0.001
Free species		
Gmelina arborea	<b>21 ± 0.42</b>	0.007

#### Table 2 - Mean ± S. E of number of bite per second on the various forage species for zebu and Muturu cattle

Forage species	Zebu	Muturu
Panicum maximum	9.17 ± 7.56	8.50 ± 0.75
Ellusine indica	$7.40 \pm 0.66^{a}$	5.44 ± 0.53 <sup>b</sup>
Axonopus compressus	$6.56 \pm 0.74^{a}$	5.06 ± 0.67 <sup>b</sup>
Penisetum purpureum	6.06 ± 0.86	6.56 ± 0.80
Imperata cylindrical	5.94 ± 0.93ª	$4.00 \pm 0.68^{b}$
Amaranthus spinosus	5.89 ± 0.72	6.28 ± 0.85
Gmelina arborea	5.50 ± 0.79	5.11 ± 0.49
Commelina nudiflora	4.44 ± 0.96	4.28 ± 1.09
Cynodon polystachus	<b>4.44</b> ± 0.62 <sup>a</sup>	$1.56 \pm 0.53^{b}$
Centrosema pubescen	3.39 ± 0.62 <sup>a</sup>	$2.61 \pm 0.81^{b}$
Aspilla Africana	<b>2.39 ± 0.62</b> <sup>a</sup>	1.33 ±0.38 <sup>b</sup>
Ageratum conizoides	0.89 ± 0.30ª	$0.06 \pm 0.06^{b}$
Sida acuta	$0.83 \pm 0.43^{b}$	<b>3.89 ± 1.36</b> <sup>a</sup>
Tridax procumbens	0.61 ± 0.23 <sup>b</sup>	$4.00 \pm 0.68^{a}$
Pueria phasioloide	0	0
Chromolaena odurata	0	0
Talinum trangulare	0	0
a, b means with different superscripts are signific	cantly ( P<0.05 ) different	

#### Table 3 - Mean ± S.E for time spent on each forage specie by Zebu and Muturu cattle (in seconds)

Forage species	Zebu	Muturu
Panicum maximum	$10.72 \pm 0.96$	$10.17 \pm 0.80$
Ellusine indica	$9.56 \pm 1.05^{a}$	7.99 ± 0.67 <sup>b</sup>
Axonopus compressus	7.33 ± 0.94ª	6.28 ± 0.76 <sup>b</sup>
Pennisetum purpureum	7.72 ± 1.14	$7.50 \pm 0.99$
Imperata cylindrica	6.61 ± 1.09 <sup>a</sup>	4.44 ± 0.87 <sup>b</sup>
Amaranthus spinosus	<b>8.44 ± 1.21</b> <sup>a</sup>	6.61 ± 1.08 <sup>b</sup>
Gmelina arborea	$7.94 \pm 0.93$	7.17 ± 0.87
Commelina nudiflora	$6.50 \pm 1.39$	5.67 ± 1.10
Cynodon polystachus	<b>4.28 ± 0.92</b> <sup>a</sup>	$1.44 \pm 0.49^{b}$
Aspilla Africana	$2.50 \pm 0.65^{a}$	$1.28 \pm 0.38^{b}$
Ageratum conizoides	$0.89 \pm 0.40^{a}$	$0.67 \pm 0.46^{b}$
Sida acuta	$1.00 \pm 0.72^{b}$	4.56 ± 1.72 <sup>a</sup>
Tridax procumbens	0.33 ± 0.20 <sup>b</sup>	0.72 ± 0.29 <sup>a</sup>
Centrosema pubescens	<b>2.60 ± 0.89</b> <sup>a</sup>	<b>1.45 ± 0.20</b> <sup>b</sup>
Pueria phasioloides	0	0
Chromolaene odurata	0	0
Talinum triangulare	0	0
For each forage specie, b< a ( P<0.05 )		



199 To cite this paper. Udeh I, Isikwenu JO and Obika GC. 2013. Forage species availability, preference and grazing behaviour of Muturu and Zebu cattle in Asaba, Delta State, Nigeria. Online J. Anim. Feed Res., 3(5): 197-201. Scienceline/Journal homepages: http://www.science-line.com/index/; http://www.ojafr.ir

Table 4 - Mean time in minutes ± S.E spent by Zebu and Muturu cattle in carrying out some grazing behaviours

Zebu	Muturu	
<b>10.83 ± 2.51</b> <sup>a</sup>	9.00 ± 1.54 <sup>b</sup>	
0.72 ± 0.57 <sup>b</sup>	<b>7.44 ± 1.88</b> <sup>a</sup>	
0.44 ± 0.28 <sup>a</sup>	$0.28 \pm 0.16^{b}$	
0.46 ± 0.25ª	Ob	
0.22 ± 0.15ª	<b>O</b> b	
	$\begin{array}{c} 10.83 \pm 2.51^{a} \\ 0.72 \pm 0.57^{b} \\ 0.44 \pm 0.28^{a} \\ 0.46 \pm 0.25^{a} \end{array}$	$10.83 \pm 2.51^{a}$ $9.00 \pm 1.54^{b}$ $0.72 \pm 0.57^{b}$ $7.44 \pm 1.88^{a}$ $0.44 \pm 0.28^{a}$ $0.28 \pm 0.16^{b}$ $0.46 \pm 0.25^{a}$ $0^{b}$

#### DISCUSSION

The results obtained in this study showed that panicum maximum was the most dominant forage specie in this area. This was followed by axonopus compressus, ellusine indica and amaranthus spinosus. The least dominant forage specie in this area was chromolaena odurata. This means that the soil type, soil composition and the topography of the ecological zone favoured the growth of these forage species more than others. It is a well-known fact that soil structure, soil composition, climate and topography of a region influence its vegetation (Odo et al., 2001). Incidentally the most abundant forage specie was the most preferred in this grazing area. By implication, it means that the dry matter (DM) content and moisture content of the forages preferred most were higher than those of the least preferred forages. It has been reported by Gibb et al (1998) and Komwihangilo et al. (2007) that the DM content and moisture content of grazed forages increased bite rate and bite mass. The nutrient composition of forages also influence bite rate and bite mass. Forages that have high acid-detergent fibre, sodium or nitrogen content were preferred most compared to forages with low content of these nutrients (Osolo et al., 1994). Animals usually prefer foods that meet their nutritional need (Hughes, 1993). During grazing, zebu cattle bites more and spent more time than muturu on some forage species such as ellusine indica, axonopus compressus, imperata cylindrica and cynodon piectostachus. This could be related to the fact that zebu has a bigger body size and therefore more rumen fills time than muturu cattle. The differences in biting rate could also be as a result of differences in the nutrient requirements of the two breed of cattle. Observation on grazing behaviour showed that muturu showed highest time in playing and bullying than zebu cattle. This behaviour could be due to the fact that muturu has a shorter rumen filling time than zebu cattle. The results also showed that zebu exhibited higher preference for digging of soil than muturu cattle. This could be related to the fact that zebu cattle has horn and use it in searching for root crops and minerals in the soil especially iron. The courtship behaviour exhibited by both breeds of cattle during the grazing period could be due to the effect of sun light on the activities of ovarian hormones (Odo et al., 2001).

#### **CONCLUSION AND RECOMMENDATION**

It was concluded from this study that *panicum maximum* was the most dominant while *chromolaena odurate* was the least noticeable forage species in this area. Panicum maximum was the most preferred forage by the grazing animals compared to other forage species. Zebu significantly (P<0.05) bites more than muturu on *ellusine indica, axonopus compressus, imperata cylindrical, cynodon polystachus, centrosome pubescens, aspilla Africana* and *ageratum conizoides.* Muturu showed significantly (P<0.05) greater preference of *sida acuta* and *tridax procumbens* than zebu cattle. The findings of this study will be useful in the establishment of pastures and grazing management of zebu and muturu in this ecological zone of the country.

#### REFERENCES

- Adeneji KO (1983). Review of endangered cattle breeds of Africa. Second OAU committee meeting on animal genetic resources in Africa. 24-28 Nov. 1983. Bulawayo, Zimbabwe. Pp 20-25.
- Gibb MJ, Huckle CA, Nuthal R (1998). Effect of time of day on grazing behaviour by lactating dairy cows. Grass forage science 53: 41 (Abstract) www. Blackwell-synergy.com/links/doi/10.1046/j.1365.
- Hughes, R N (1993). Diet selection. Black well scientific publication, Oxford.
- Komwihangilo DM, Lekule, FP, Mgheni DM, Petersen PH, Mtenga LA, Kajembe GC and Kurwijila RA (2007). Emperical assessment of short-term preferences of tropical forages by crossbred bull calves. African Journal of Agricultural Research. Vol. 2(11) 558-564.
- Launchbaugh KL and Hunt CW (2001). New approaches for enhancing grazing productivity. Meeting the challenges of variable environments. Proceeding of the Western section, American society of Animal science. Pp 1-7.
- Maule JP (1990). The cattle of the tropic. Centre for tropical veterinary medicine. University of Edinburgh, Great Britian. 225 pages.
- NIMET (2006). Nigerian Meteorological agency, Delta State University Asaba Campus, Asaba, Delta State, Nigeria.



Nweze BO (2006). A study of zoometrical measurements of muturu cattle kept under range management in the derived savanna zone of Nigeria. Trop J Anim Sci 9 (1) 1-5.

Odo BI, Omeje FU and Okwor JN (2001). Forage species availability, food preference and grazing behaviour of goats in south eastern Nigeria. Small ruminant research 42: 163-168.

Osolo NK, Kinuthia JN, Gachuiri C, Okeyo AM, Wanyoike MM and Okomo M (1994). Specie abundance, food preference and nutritive value of goat diets in semi-arid Proceedings of the African small ruminant research network UICC, Kampala, Uganda. 5-9 December 1994. pp 231-243.

Paggot J (1992). Animal production in the tropics and subtropics. First Edition. Macmillan, London. 166 pp.

SPSS. 2007. Statistical package for the social sciences. SPSS inc. 444 Michigan avenue Chicago IL 60611.



Volume 3, Issue 5: 202-204 (2013)



# EFFECT OF WITHIN HERD ENVIRONMENTAL FACTORS ON MILK, FAT AND PROTEIN YIELDS IN RED DANE CATTLE IN ZIMBABWE

# G. B. NYAMUSHAMBA<sup>1</sup>\*, T. E. HALIMANI<sup>2</sup>, V. E. IMBAYARWO-CHIKOSI<sup>2</sup>, B. TAVIRIMIRWA<sup>3</sup> and O.T. ZISHIRI<sup>4</sup>

<sup>1</sup>Faculty of Agriculture, Women's University in Africa, P.O.Box, MP 1222, Mt Pleasant, Harare, Zimbabwe Department of Animal Science, Faculty of Agriculture

<sup>2</sup>University of Zimbabwe, P.O.Box MP 167, Mount Pleasant, Harare, Zimbabwe

<sup>3</sup>Department of Research and Specialist Services, Matopos Research Institute P Bag k5137, Bulawayo, Zimbabwe <sup>4</sup>School of Life Sciences, University of KwaZulu-Natal, Private Bag X54001, Durban 4000, South Africa

\*Email: gnyamus@gmail.com

**ABSTRACT:** A study was carried out to establish within herd environmental factors affecting milk yield, butterfat and protein in Zimbabwean Red Dane cattle. 305-day lactation records were obtained from the Livestock Identification Trust (LIT) containing herds with cows that calved from 2004 to 2009. A General Linear Model (GLM) procedure of the Statistical Analysis System version 9.1.3 was used to determine the effect environmental factors on milk yield and composition. Age at calving fitted as covariates, the effect of calving interval and herd-year-season were analysed. Milk yield, fat and protein content obtained increased with an increase in calving interval. It is thus important to pre-adjust data for these environmental factors when carrying out genetic evaluations of production traits in dairy cattle.

Key words: Environmental Factors, Herd-Year-Season, Calving Interval, Age At Calving

#### INTRODUCTION

In animal breeding, environmental factors are factors that are not part of the genetic make-up of an animal. These factors are not transmitted from parent to offspring. Environmental factors tend to obscure the animal's true genetic ability. When the genetic effect on a trait is weak, it is lowly heritable and the environment has the greatest influence on that trait. Environmental variance, which by definition embraces all variation of non-genetic origin, is a source of error that reduces precision in genetic studies. Missanjo (2010) observed that selection within the best environment allowed better gene expression and improved selection response.

Milk, butterfat and protein yields are some of the factors that drive economic profitability of dairy farms. Therefore, striving to increase milk, butterfat and protein yields per animal, while decreasing feed and other costs, can lead to economic gains (Nyamushamba et al., 2013). Whilst it is generally recommended that animals should be selected within the environment in which the animals and their progeny are reared. The magnitude of environmental influence should be considered. Efforts to improve traits that are greatly influenced by the environment should primarily focus on managerial inputs that modify the conditions under which the genotypes are expected to perform. The variation in milk, butterfat and protein yields can be attributed to several non genetic factors. These include age at calving, calving interval, days dry, season (month) of calving, herd and parity. Research has shown that in Zimbabwe, agro-ecological regions affect milk production (Kunaka and Makuza, 2005; Missanjo, 2010). It is therefore critical to provide information on both the genetic and non genetic factors that influence milk production. The information may reveal the need to have mating and hence calving periods that occur at certain times of the year to produce higher yields with less input. A study on the non-genetic-factors affecting milk, protein and butter fat yield in Red Dane cows in Zimbabwe is therefore justifiable. The results can be used as a management tool, to improve selection criteria by accounting for within herd non-genetic factors that affect milk yield and composition.

#### MATERIALS AND METHODS

#### Environment

Zimbabwe is located in Southern Africa in the tropical savannah region. The total land is 390,759 km2 and it is divided into five agro ecological regions. Rainfall patterns and crop production progressively deteriorate from regions I to V with region IV and V considered to be more suitable for livestock production compared to cropping

activities (Gambiza and Nyama 2000). In the regions with low rainfall, dairying is assisted by production of droughtresistant fodder crops. Most dairy farms are located within 40 km of the major cities and towns (USDA 2009).

#### Data and data edits

The standard 305-day milk production records of pure bred Red Dane were obtained from Zimbabwe Livestock Identification Trust. Nyamushamba (2012) described the data set and the edits. This gave a data set of 1 321 records with cows calving in the period 2004-2009 respectively. Individual animals were grouped by year of birth from 2002 to 2007. Records were of individual cow milk yield, butterfat and protein contents.

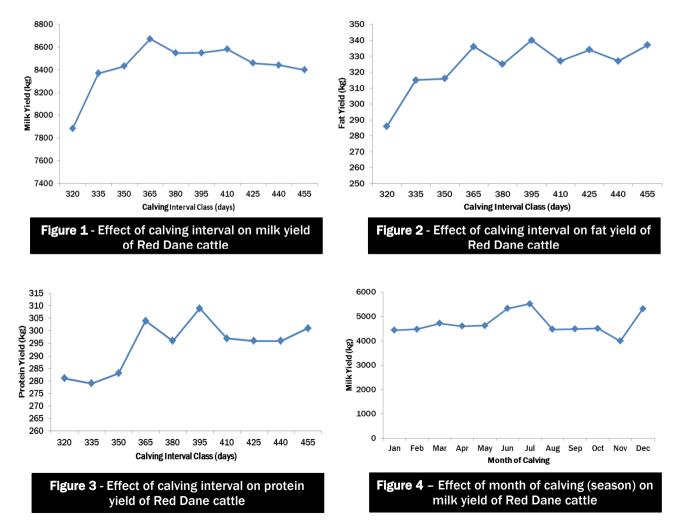
#### **Statistical analysis**

The data was analysed using an animal model of the General Linear Model (GLM) of Henderson Type III sum of squares in Statistical Analysis Systems version 9.1.3 (SAS, 2009). The data was fitted to the following animal model; **Yij** =  $\mu$  + **HYS**<sub>I</sub> + **Cl**<sub>J</sub> + **AC(b1+ b2)** + **E**<sub>IJ</sub>

- Where:
  - Y<sub>ij</sub> is the observed value for all milk traits (305-day milk yield; fat and protein content;
  - $\mu$  is the overall mean common to all observation;
  - $HYS_i$  is the fixed effect of herd-year-season i (i = 1, 2, 3....n);
  - Cl<sub>j</sub> is the fixed effect of calving interval j (i =305, 320, 335.....455);
  - AC is the age at calving
  - b1 and b2 are the linear and quadratic regression coefficients respectively on age at calving (AC) in months; and
  - **E**<sub>IJ</sub> is the random animal effect, eij ~ (N  $(0,\sigma 2e)$

#### **RESULTS AND DISCUSSION**

Environmental factors which significantly affect milk, butterfat and protein yields in Zimbabwean Red Dane cattle are shown in Figures 1, 2, 3 and 4. These results consistent with those observed from previous studies for other dairy breeds. Age at calving, herd year season and calving interval has a significant effect on milk, butterfat and protein yields of dairy cattle in Zimbabwe (Makuza, 1995; Mandizha, 1998; Imbayarwo-Chikosi, 1999; Kunaka, 1999; Missanjo et al., 2011; Nyamushamba et al., 2013).





203

#### Effect of Calving Interval on milk vield and composition

Milk, butterfat and protein yields of the Red Dane cattle were significantly affected by calving interval (P<0.0001). These production traits demonstrated a continual increase in yield as the calving interval increased (Figures 1, 2 and 3). These results are in line with those reported by Muchenie (1997). Mandizha (1998). Imbavarwo-Chikosi (1999) and Missanio (2010) that calving interval significantly affect milk vield and composition of dairy cattle. The ideal calving interval is 365 days for dairy breeds whereby the producer is assured of one calf from each cow annually. This would also ensure that the cow can replenish its body reserves and regenerate secretory tissues without over-conditioning.

#### Effect of Herd-Year-Season (HYS) on Milk Yield and Composition

Herd-Hear-Season had a significant (P<0.0001) effect on milk, butterfat and protein yields of Red Dane dairy cattle in Zimbabwe. The months of June and July gave the highest milk yield whilst in August to November its milk yield decreased. This is because the breed is not heat tolerant during the hot season and during the winter season there is high voluntary feed intake.for the Red Dane cattle. The results reported in this study are consistent with literature (Imbayarwo-Chikosi, 1999 and Missanjo, 2010) that herd-Year-Season significantly affects milk yield and milk composition in dairy cattle in Zimbabwe. It is therefore expected for different herds to exhibit different levels of production because of variations in the level of management. Different agro-ecological zones can also contribute to the differences between herds in Zimbabwe (Kunaka, 1999).

#### CONCLUSION

Herd-year-season and calving interval significantly affected milk, butterfat and protein yields for Red Dane cattle in Zimbabwe. Milk, butterfat and protein yields increased with an increase in age in both breeds. It is thus necessary to pre adjust data for these environmental factors when carrying out genetic evaluations of production traits in Zimbabwean Red Dane.

#### ACKNOWLEDGEMENT

The authors thank Dr M Beffa. Mr. N.B. Mware and their colleagues at Zimbabwe Livestock Identification Trust for providing the dairy cattle data that was used in this study. The authors also acknowledge Mr. R Mwembe. of Matopos Research Institute, for his input during the preparation of this manuscript.

#### REFERENCES

- Gambiza. J C., 2000. Country Profiles. and Nyama. Pasture/Forage Resource http://www.fao.org/ag/AGP/AGPC/doc/pasture/pasture.htm
- Imbayarwo-Chikosi VE (1999). The genetic and phenotypic evaluation of individual cow somatic cell count in Zimbabwean Holstein cattle. MSc Thesis. Bunda College of Agriculture, University of Malawi, Lilongwe, Malawi
- Kunaka K (1999). The genetic and phenotypic trends of milk, fat and protein production of Zimbabwean Holstein population. MSc Thesis. Bunda College of Agriculture, University of Malawi, Lilongwe, Malawi.
- Kunaka K, Makuza SM (2005). Environmental factors affecting milk production in the Holstein- Friesian population of Zimbabwe. Pakistan Journal of Biological Sciences 8(7): 989 – 994.
- Makuza, SM (1995). Studies on genetics of dairy cattle in Zimbabwe and North Carolina. PhD. Dissertation. North Carolina State University, Raleigh, N.C, USA.
- Mandizha S (1998). Genetic and Phenotypic parameters for milk, fat and protein yields in Holstein cattle. MSc Thesis. University of Zimbabwe, Harare, Zimbabwe.
- Missanjo EM, Imbayarwo-Chikosi VE, Halimani TE (2011). Environmental factors affecting milk, fat and protein yields in Jersey cattle in Zimbabwe. Tropical Animal Health Production 43:665-667.
- Missanjo EM (2010). Genetic and phenotypic evaluation of Zimbabwean Jersey cattle towards the development of a selection index (Published MSc thesis, University of Zimbabwe).
- Muchenje V (1996). Development of Age-month adjustment factors for lactation milk yield in Zimbabwean Holstein Dairy Cattle. MSc Thesis. University of Zimbabwe, Harare, Zimbabwe.
- Nyamushamba GB, Tavirimirwa B, Banana NYD (2013). Non-genetic factors affecting milk yield and composition of Holstein-Friesian cows nested within natural ecological regions of Zimbabwe. Scientific Journal of Animal Science 2(5) 102-108.
- Nyamushamba GB (2012). Comparative Genetic Evaluation of Zimbabwean Red Dane and Jersey Cattle breeds (unpublished MSc thesis, University of Zimbabwe).
- Statistical Analysis System (SAS) (2009). Statistical Analysis System User's Guide, Version 9.1.3. SAS Institute Inc., Raleigh, North Carolina, USA.
- USDA (2009). Agro-climatic zones in Zimbabwe, (United States Department of Agriculture)



Volume 3, Issue 5: 205-209 (2013)



# RESPONSES OF ALBINO RATS TO HIGH RICE BRAN DIETS: EFFECTS OF TYPE OF RICE BRAN AND LEVEL OF X-ZYME<sup>™</sup> (An Exogenous Enzymes + Probiotics Feed Additive)

### D. B. OKAI, M. BOATENG\*, W. N. L. ARMAH and Y. O. FRIMPONG

Department of Animal Science, Faculty of Agriculture, Kwame Nkrumah University of Science & Technology, Kumasi-Ghana

\*Email: michaelboateng@knust.edu.gh

ABSTRACT: The experiment was conducted to determine the effects of high (60%) rice bran-based diets with rice brans of different qualities (Type A-poor and Type B-good) and 2 levels of X-zyme™ (an exogenous enzymes+probiotics feed additive) on the growth performance and carcass characteristics of albino rats. Thirty albino rats were randomly allotted to five dietary treatments, T1 (maize-based, Control), and four other diets containing rice bran with differing quality (A and B) plus X-zyme<sup>™</sup> at two levels (250 and 500mg/kg) labeled: T2 (Type A RB+250mg X-zyme<sup>™</sup> per Kg feed), T3 (Type A RB+500mg X-zyme<sup>™</sup> per Kg feed), T4 (Type B RB+250mg X-zyme<sup>™</sup> per Kg feed) and T5 (Type B RB+500mg X-zyme<sup>™</sup> per Kg feed). There were 6 rats on each treatment, housed individually in plastic cages and each rat served as a replicate. Feed and water were provided ad libitum and their growth performance monitored for 28 days after which the rats were euthanized for carcass measurements. Data collected showed significant (P<0.05) differences in weight gain, feed intake, feed efficiency and the feed cost per 100g gain with better growth performance trends for treatments T1 (Control), T4 and T5 (Type B rice bran). Also, there were significant differences in the weights of kidneys, liver, lungs, heart and the empty stomach. It was concluded that, the composition of agro industrial by-products such as rice bran may have an effect on how efficiently they are utilized by monogastric farm animals even when some nutrient releasing and growth promoting feed additives have been added.

Keywords: Exogenous Enzymes, High Levels, Probiotics, Quality, Rice Bran.

#### INTRODUCTION

Feeding has become a major cost item in the production of monogastric livestock such as pigs and poultry contributing to about 70% of the total cost of production in Ghana (Boateng et al., 2008). This may be due to the fact that most of the ingredients used in non- ruminant animal feed are also being used as food for humans. Donkoh and Attoh-Kotoku (2009) had emphasized that maize which is the major energy source in poultry diets for example is a major staple for humans in most sub- Saharan African countries. Thus, some farmers have resorted to using agro-industrial by-products (AIBP) which are cheap and readily available. Atuahene et al. (2000) identified rice bran as one such product that is relatively inexpensive and can be used as an alternative for maize; which has appropriately been described as being expensive and backbreaking for most non- ruminant livestock farmers. Chung (2001) had explained that there are bound to be differences in the chemical composition of some of these feed ingredients depending on the source from which they were obtained.

Boateng et al. (2013) indicated that some farmers use rice bran in feeding their monogastric farm animals in Ghana even though there is a dearth of information available in support of the nutritive value and the extent to which it supports growth and concluded that, with the addition of suitable dietary enzyme complexes which will help degrade the complex non-starch polysaccharides (NSP) in this by-product, up to 60% can be fed to monogastric farm animals. Furthermore, probiotics have been noted (Ensminger et al., 1990) to accelerate biological processes and improve the intestinal microbial balance as well as improve the utilization of nutrients when fibrous products are fed to monogastrics. Therefore, this study was done to ascertain the effects of feeding two different rice bran-based diets supplemented with 2 levels of X-Zyme<sup>™</sup>, an exogenous enzymes and probiotics complex on the growth performance and carcass characteristics of albino rats.

#### MATERIALS AND METHODS

#### Location and duration of Experiment

The study was carried out at the Livestock Section of the Department of Animal Science, Faculty of Agriculture, Kwame Nkrumah University of Science and Technology (KNUST), Kumasi, Ghana and it lasted a period of four weeks.

#### Source of feed ingredients

Two rice bran (RB) types based on the degree of adulteration with rice hulls/husk were obtained and used in the experiment. Type A, which contained more hulls/husks and considered low quality, and Type B, rice bran which contained less hulls/husks and perceived to be of higher quality were obtained from two different locations in the Ashanti Region of Ghana. All other ingredients used in this experiment including the additive, X-zyme<sup>™</sup> were obtained from the open market in Kumasi.

#### **Experimental Animals, Feeds and Design**

Thirty albino rats (15 males and 15 females) with an average initial live weight of 84g were allocated to 5 dietary treatments namely; T1 (Control, a maize-based diet), T2 (Type A RB+250mg X-zyme<sup>™</sup>/ kg feed), T3 (Type A RB+500mg X-zyme<sup>™</sup>/ kg feed), T4 (Type B RB+250mg X-zyme<sup>™</sup>/ kg feed) and T5 (Type B RB+500mg X-zyme<sup>™</sup>/ kg feed); in a Completely Randomized Design (CRD) experiment. Each treatment was replicated six times and there was a rat in each replicate. Each treatment consisted of 3 males and 3 female albino rats. Table 1 is a summary of the composition of the different dietary treatments used in the experiment.

Table 1 - Percentage composition of the	e five diets				
			Dietary Treatment	S	
	T1	T2	Т3	T4	T5
Feed Ingredient		_	Type of RB	_	_
	-	A	Α	В	В
Xzyme™/kg diet, mg	0	250	500	250	500
Maize	65.0	11.0	11.0	11.0	11.0
Rice bran	-	60.0	60.0	60.0	60.0
Wheat bran	13.40	13.40	13.40	13.40	13.40
Fishmeal	8.0	5.0	5.0	5.0	5.0
Soya bean meal	11.60	8.60	8.60	8.60	8.60
Oyster shell	1.25	1.25	1.25	1.25	1.25
Common salt	0.25	0.25	0.25	0.25	0.25
Dicalcium phosphate	0.25	0.25	0.25	0.25	0.25
Vitamin-trace mineral premix*	0.25	0.25	0.25	0.25	0.25
Calculated Composition (%)					
Crude protein	17.94	17.95	17.95	17.95	17.95
Crude fibre	4.00	10.02	10.02	10.02	10.02
Calcium	1.11	0.90	0.90	0.90	0.90
Phosphorus	0.60	1.41	1.41	1.41	1.41
Lysine	0.96	0.94	0.94	0.94	0.94
Methionine	0.36	0.35	0.35	0.35	0.35
ME (Kcal/kg)	3165.5	2832.5	2832.5	2832.5	2832.5

\*Vit. A, 12,000 IU; Vit. D, 200 IU; Vit. E, 10 IU; Vit. K, 0.002mg; Vit. B<sub>1</sub>0.002mg; Vit. B<sub>2</sub>, 0.0045mg; Vit. B<sub>5</sub>, 0.004mg; Vit. B<sub>12</sub>, 0.01mg; pantothenic acid 0.012mg; nicotinic acid 0.003mg; folic acid 0.001mg; biotin 0.015mg; manganese 0.06mg; iodine 0.001mg; zinc 0.05mg; iron 0.025mg; copper 0.005mg; selenium 0.001mg/kg.

#### Housing, Management and Feeding of Rats

The rats were housed individually in rectangular plastic containers measuring 27×21×15cm, each of which was covered with wire mesh to aid ventilation. Feed was provided in a cylindrical metallic feeding troughs fixed to a corner of the container and water was given to rats by means of a glass bottle fitted with glass nipples which were placed on top of the wire mesh on each cage. Feed and water were provided *ad libitum*. All recommended health and biosecurity practices were regularly carried out during the course of the study.

#### **Data Collection**

Weekly feed intake and weight gain were recorded and used as basis in calculating daily feed intake, daily weight gain and the feed conversion ratio. The prevailing market prices of the ingredients used in the experiment were employed in determining the price per 100g of feed and the amount of money needed for each rat to gain

100g of weight. At the end of the experiment, all rats were euthanized and the weights of viscera, liver, heart, lungs, spleen, kidneys and full and empty GIT were taken. Internal organ developments in relation to that of the total body were also calculated.

#### **Statistical Analysis**

All data collected on the rats were subjected to analysis of variance (ANOVA) using the Genstat (2007) Statistical Package (version 12.1) and the least significant difference (LSD) was used to separate the treatment means.

#### **RESULTS AND DISCUSSION**

#### **Growth Performance**

The growth performance of the rats fed the five experimental diets is as summarized in Table 2. There were significant (P < 0.05) differences in feed intake, weight gain and feed conversion ratio with rats on dietary treatment T4 consuming significantly (P < 0.05) more feed than those on T1 and T2. However, rats on treatment T3 and T5 recorded similar (P > 0.05) feed intakes to those on all other treatments. Also, rats on dietary treatments T4 and T1 recorded significantly (P < 0.05) better final weights and weight gains than those on T2 and T3. No significant (P > 0.05) differences were recorded between rats on treatment T5 and rats from all other treatments with regards to feed intake and weight gain. Dietary treatment T1 was more efficiently utilized (P < 0.05) by rats than dietary treatments T2 and T3; but treatments T4 and T5 however had similar (P >0.05) ratios as treatments T1 and T3 but their values were better (P < 0.05) than that of T2. The addition of more X-zyme<sup>™</sup> (500mg/kg) reduced the rate of gain in the rats fed the good quality rice bran but these differences were not substantial (P > 0.05), the high quantity of X-zyme<sup>™</sup> however resulted in numerically (P > 0.05) better gains in rats fed the poor quality rice bran. Boateng et al. (2013) observed significant (P < 0.05) changes in total feed intake, daily feed intake and FCR when rats were fed up to 60% RB-based diets supplemented with X-zyme<sup>™</sup>. Increased (P < 0.05) feed intake values were also registered when rats were given diets supplemented with a DFM product containing Lactobacillus strains (Anukam et al., 2005). The increase in feed intake for rats on the type B rice bran-based diets may be explained by observations of Conte et al. (2003), El-Deeb et al. (2000) and Teichmann et al. (1998), who all recorded increased feed intakes and live weight gains when broiler rations containing rice bran was supplemented with exogenous enzymes notably phytases and xylanases. Mabrigal et al. (1995) also recorded reduced feed intake and live weight gain but better efficiencies with increased inclusion of defatted rice bran.

#### **Cost of production**

The replacement of maize with higher levels of rice bran in the diets of rats resulted in a reduction in the cost of 100g of feed (Table 2). Dietary treatments containing rice bran of poorer quality (Type A) were slightly more expensive than those with prepared with the good quality (Type B) rice bran. This can be attributed to the fact that rice bran is not sold by the weight but by a flat rate per bag; thus, a bag with more husk will be expensive than one with a lower quantity of husk because husks are lighter.

It cost significantly (P < 0.05) more to raise albino rats on dietary treatment T2 than T4 and T5. Rats on the Control (T1) and T3 treatments recorded similar (P > 0.05) cost per 100g gain as animals on all other treatments namely T2, T4 and T5. Boateng et al. (2013) had earlier reported reduced feed cost per gram weight gain when levels of rice bran in rat diets were increase from 20 to 60%.

Parameter			Treatments					
rarameter	T1	T2	Т3	T4	T5	Р	LSD	Sig
Type of RB	-	Α	Α	В	В			
Average initial weight, g	83.8	83.8	84.2	83.8	84.0	1.000	14.88	NS
Average final weight, g	<b>186.5</b> ª	133.3 <sup>b</sup>	143.8 <sup>b</sup>	<b>190</b> ª	165.7ab	0.019	38.7	*
Total feed intake, g	341 <sup>b</sup>	330 <sup>b</sup>	377 <sup>ab</sup>	<b>446</b> <sup>a</sup>	401 <sup>ab</sup>	0.020	72.3	*
Average daily feed intake, g	<b>12.19</b> <sup>b</sup>	<b>11.79</b> <sup>b</sup>	13.46 <sup>ab</sup>	<b>15.91</b> ª	<b>14.31</b> ab	0.020	2.583	*
Average daily weight gain, g	<b>3.66</b> <sup>a</sup>	1.76 <sup>b</sup>	<b>2.13</b> <sup>b</sup>	3.79ª	2.91 <sup>ab</sup>	0.005	1.192	**
Feed conversion ratio	<b>3.71</b> ⁰	8.27ª	6.38 <sup>ab</sup>	4.29 <sup>bc</sup>	5.06 <sup>bc</sup>	0.004	2.362	**
Feed cost/100g(GH¢)#	0.101	0.057	0.058	0.054	0.055	-	-	-
Feed cost/100g gain(GH¢)	0.375 <sup>ab</sup>	0.471ª	0.370 <sup>ab</sup>	0.231 <sup>b</sup>	0.278 <sup>♭</sup>	0.022	0.1471	*

#### **Carcass Characteristics**

Table 3 shows a summary of the carcass composition and organ development of the rats on the five experimental diets. Weight of the kidneys, liver, lungs and empty GIT were significantly (P<0.05) different. The absolute weights of hearts for rats on the different treatments were also different (P<0.001). Generally the absolute



values for most of the above parameters were considerably lower for the rats fed dietary treatments T2 and T3 and they follow similar trends as the final weights and the weight gain of the rats.

It is worth stating that the differences in the weights of all these organs were harmonious to the individual animals since the development of all organs as indicated in Table 3 were not significantly (P > 0.05) different. The relative weight of empty GIT was similar (P > 0.05) for rats on treatments T1, T3 and T5 which were significantly (P < 0.05) higher than those recorded for rats on treatment T2. Darkwa et al. (2013) recorded significantly lower relative weights for empty GIT in rats when they were fed diets containing varying levels of dried brewers' spent grains supplemented with Bergazym (an exogenous enzyme complex). High dietary fibre levels such as those contributed by the high inclusion levels of rice bran have been shown to affect the size and weight of the gastrointestinal tract in both pigs and rats (Pond et al., 1988; Anugwa et al. 1989; Hansen et al., 1992) but this was not exactly so in this study since rats on the Control diet (T1) recorded figures similar to, and in some cases, greater than their counterparts on the high fibre diets.

Table 3 -Carcass Parameters of the Rats								
Parameter	Treatments					P-value	LSD	Sig.
Absolute weight (g)	T1	T2	Т3	T4	T5	-value	630	Jig.
Viscera	39.6	29.2	33.4	42.1	39.7	0.060	9.590	NS
Kidneys	1.468 <sup>ab</sup>	<b>1.235</b> °	1.295 <sup>bc</sup>	<b>1.557</b> ª	1.475 <sup>ab</sup>	0.027	0.217	*
Liver	8.80 <sup>ab</sup>	5.86°	6.81 <sup>bc</sup>	8.95ª	7.81 <sup>abc</sup>	0.028	2.121	*
Lungs	1.308 <sup>ac</sup>	1.073 <sup>bc</sup>	1.063°	<b>1.420</b> ª	1.347 <sup>ab</sup>	0.043	0.281	*
Spleen	0.725	0.473	0.637	0.672	0.690	0.072	0.182	NS
Heart	0.743ª	0.465 <sup>c</sup>	0.577 <sup>bc</sup>	0.717ª	0.675 <sup>ab</sup>	0.001	0.130	***
GIT(full)	24.8	19.3	22.1	27.9	26.6	0.090	6.720	NS
GIT(empty)	<b>11.17</b> ª	6.48 <sup>b</sup>	9.16 <sup>ab</sup>	<b>11.51</b> ª	<b>11.65</b> ª	0.002	2.713	*
Organ developments (%	% of BW)							
Viscera	21.52	21.71	22.98	22.06	23.97	0.294	2.597	NS
Kidneys	0.807	0.935	0.897	0.822	0.895	0.099	0.107	NS
Liver	4.725	4.358	4.685	4.683	4.715	0.458	0.465	NS
Lungs	0.703	0.807	0.733	0.743	0.813	0.115	0.097	NS
Spleen	0.390	0.348	0.440	0.357	0.420	0.284	0.099	NS
Heart	0.405	0.353	0.398	0.377	0.410	0.557	0.078	NS
GIT(full)	13.48	14.28	15.17	14.57	16.05	0.138	2.026	NS
GIT(empty)	6.17ª	4.96 <sup>b</sup>	6.30 <sup>a</sup>	5.98 <sup>ab</sup>	7.04 <sup>a</sup>	0.015	1.114	*

\*Significant (P<0.05), \*\*Significant (P<0.01), NS=non-significant, LSD=Least significant difference, SIG=Significance, P=probability abc, Means on the same row bearing different superscripts are significantly different (P<0.05)

#### CONCLUSION

The addition of high levels of rice bran with higher husk content resulted in poor growth in rats compared to when rice bran with low quantities of husk and a maize-based diets were fed despite the addition of a complex of probiotics and exogenous enzymes. This experiment has shown that the composition of rice bran may have an effect on how efficiently it is utilized by monogastric farm animals when apparently appropriate exogenous enzymes and probiotic combinations have been added. The increase in the content of X-zyme<sup>™</sup> added did not improve the growth performance of rats on the 2 rice-bran based diets. Farmers are therefore advised to check the quality of the rice bran they use in the quest to rear animals more efficiently and economically.

#### REFERENCES

- Anugwa FOI., Varel VH, Dickson JS and Pond WG (1989). Effects of dietary fibre and protein concentration on growth, feed efficiency, visceral organ weights and large intestine microbial populations of swine. J. Nutr., 119: 879-886.
- Anukam KC, Osazuma EO and Reid G (2005). Improved appetite of pregnant rats and increased birth weight of newborns following feeding with probiotics, *Lactobacillus rhamnosus* GR-1 and *Lactobacillus fermentum* RC-14. J. Appl. Res., 5(1): 46-52.
- Atuahene CC, Donkoh A and Ntim I (2000). Blend of oil palm slurry and rice bran as feed ingredient for broiler chickens. Anim. Fd. Sci. & Tech.. 83: 185-193. Available at www.elsevier.co/locate/anifeedsci (Accessed on 22/07/13).
- Boateng M, Okai DB and Amponsah BK (2013). The influence of an exogenous enzymes and probiotics complex on the growth performance and carcass traits of albino rats fed diets containing up to 60 % rice bran. Online J. Anim. Feed Res. 3(1): 23-27.



- Boateng M, Okai DB, Baah J and Donkoh A (2008). Palm kernel cake extraction and utilization in pig and poultry diets in Ghana. Livestock Research for Rural Development 20(7)2008 (Article No. 99). Available at http://www.cipav.org.10lrrd20/7/boat2009.htm (Accessed on 20/07/13).
- Chung JC (2001). Strategy for active recycling of food waste. J. Kor. Solid Wastes Eng. Soc. 18(8) 22-29.
- Conte AJ, Teixeira AS, Fialho ET, Schoulten NA and Bertechini AG (2003). Effect of phytase and xylanase on the performance and bone characteristics of broiler chicks fed diets with rice bran. Rev. Bras. Zootec., 32 (5): 1147-1156
- Darkwa S, Okai DB, Boateng M and Amoah KO (2013). Responses of growing rats and pigs to diets containing varying levels of dried brewers' spent grains supplemented with Bergazym-an exogenous enzyme complex. J. Anim. Sci. Adv. 3(6): 284-290. DOI: 10.5455/jasa.20130331020223.
- Donkoh A and Attoh-Kotoku V (2009). Nutritive value of feedstuffs for poultry in Ghana: Chemical composition, apparent metabolizable energy and ileal amino acid digestibility. Livestock Research for Rural Development. 21(3) 2009. Available at http://lrrd.org/lrrd21/donk21032.htm (Accessed on 22/07/13).
- El-Deeb MA, Sharara HH and Makled MN (2000). Enhanced calcium and phosphorus utilization by enzyme phytase supplemented to broiler diet containing rice bran. Egyptian Poult. Sci. J., 20 (3): 545-566
- Ensminger ME, Oldfield JE and Heinemann WW (1990). Feeds and Nutrition. 2<sup>nd</sup> Ed. The Ensminger Publishing Co. Clovis, California, USA.
- GenStat Release 12.1 (PC/Windows Vista) 08 February 2013 00:48:32 Copyright 2009, VSN International Ltd.
- Hansen I, Bach Knudsen KE and Eggum B 0 (1992). Gastrointestinal implications in the rat of wheat bran, oat bran and pea fibre. Br. J. Nutr., 68: 451-462.
- Mabrigal SA, Watkins SE, Adams MH and Waldroup PW (1995). Defatted rice bran to restrict growth rate in broiler chickens. J. Appl. Poultry Res. 4: 170-180.
- Pond WG, Jung HG and Varel VH (1988). Effect of dietary fiber on young adult genetically lean, obese and contemporary pigs: body weight, carcass measurements, organ weights and digesta content. J. Anim. Sci., 66:69-706.
- Teichmann HF, Lopez J and Lopez SE (1998). Effect of phytase on the bioavailability of phosphorus in diets with rice bran for broilers. Rev. Bras. Zootec., 27 (2): 338-344



#### Volume 3, Issue 5: 210-215 (2013)



### NUTRITIONAL EVALUATION OF PROCESSED MANGO (Mangifera indica - Kent) SEED KERNEL MEAL AS REPLACEMENT FOR MAIZE IN THE DIET OF GROWING CROSSBRED RABBITS

M.D. SHITTU1\*, R.O. OLABANJI1, O.O. OJEBIYI2, O.A. AMAO2 and S.G. ADEMOLA2

<sup>1</sup>Department of Animal Production and Health, Ladoke Akintola University of Technology, PMB 4000, Ogbomoso, Oyo State, Nigeria

\*Email: m.danielshittu@yahoo.com

ABSTRACT: A study was conducted to investigate the effect of different inclusion levels of sun-dried and parboiled mango seed kernel meal in diets of growing rabbits. Thirty crossbred male rabbits of between 6-8 weeks old with average initial weight of between 630.70g-646.36g were used. Five diets were formulated to contain 0 (control) 10 and 20% sun-dried mango seed kernel meal (SMSKM) and 10 and 20% parboiled mango seed kernel meal (PMSKM) substituted for maize of the control diet. The rabbits were randomly divided in to five groups of six rabbits each with each rabbit serving as replicate in a complete randomized block design experiment. Feed and water were offered ad libitum. The response criteria shows that the average daily feed intake ranged from 63.51 to 71.57g for all the five diets. Effects of dietary treatments on weight gain and feed conversion ratio were not significant (P>0.05). The relative weights of the organs examined (liver, spleen, heart, testis, lung, kidney) were not significantly (P>0.05) different across dietary treatments. The feed cost/ kg reduced significantly (P<0.05) as the levels of inclusion of MSKM increased. It was concluded that SMSKM and PMSKM can be included up to 20% level in growing rabbit rations without adverse effect on growth performance and carcass characteristics of growing rabbits. Mango seed kernel used in this study is of no direct value for man hence its utilization as a feed ingredient will lower feed cost and encourage increased production of meat and by implication availability of more animal protein to the populace.

**Key words:** Mango Seed Kernel Meal, Parboiled, Crossbred Rabbits, Performance, Carcass Characteristics

#### INTRODUCTION

The World Health Organization recommended 76g protein intake of which 34.0g should be of animal origin (Akintola, 1999). This has been difficult to achieve in most developing countries due to insufficient availability, high cost of conventional feed stuffs resulting from stiff competition between man and animal for the few available feedstuffs especially cereal and legume grains. Tewe (1988) observed that under the prevailing circumstances, it is unlikely that there will be surplus from conventional cereals and pulses upon which livestock production can develop: thus his suggestion of waste-to-wealth approach to solve the animal feed crisis.

Bamgbose et al. (2004) reported that maize (*Zea mays*) as a major energy source in poultry feeds accounts for between 50 and 55% of most poultry feeds. It is equally used in human nutrition thus creating a stiff competition between man and livestock. The resulting effect is high cost translating into high feed cost. This has necessitated the search for substitutes such as agro-industrial by-products and other farm residues that can replace maize wholly or partly. Some unconventional ingredients have been investigated as partial or total substitute for maize, they include fermented cassava peel meals (Osei et al. 1990); Sugar beet pulp (Garcia et al. 1993); Mango seed kernel meal (Farinu et al. 1999); Neem leaf meal (Adeyemi and Onyimonyi, 2009. Urea-treated and fermented Brewer's dried grain (Isikwenu et al. 2011) and Pigeon pea seed; (Mathew et al. 2010).

Mango trees can be found in several locations in Nigeria in its improved and native forms. The seeds that house kernels are always discarded as waste after eating the juicy mesocarp. The gathering of the seed could constitute a serious problem but the establishment of mango fruit canning industries has led to its concentration at specific locations since the seeds are treated as waste. In addition, the availability of mango seed kernel decorticator will ease and hasten the processing or breaking of mango kernel (Morton, 1987).

Mango seed kernel meal (MSKM) has been reported to be a good non conventional ingredient. Faniyi (1997) reported its importance in poultry production while Arogba (1997) provided the physical, chemical and

functional properties of Nigerian mango (*Mangifera indica*) kernel and it processed flour. Chemical analysis and metabolizable energy of mango seed kernel meal as determined by Arogba (1997) revealed that it contains Tannin an astringent compound, thus necessitate processing the seed before it could be safely fed to animals. The nutrient composition of Mango seed kernel on dry matter basis was estimated in Nigeria to be 6.16% crude protein, 13.63% ether extract, 2.23% ash and 73.35% nitrogen free extract (Farinu et al. 1999) while El-Alaily et al. (1976) reported that the gross energy is 4.7Kcal/g.

The under-utilization of whole mango kernel in African countries particularly Nigeria could be partly due to the limited knowledge of the toxicological status of the mango kernel, the functional properties of the kernel flour and appropriate processing technology (Arogba, 1997). Faniyi (1997) reported that broiler birds can utilize up to 30% level of mango seed kernel meal as an energy source during starter and finisher phases but that appropriate protein and ME requirements of the birds should be taken care of in the diets. However Odunsi et al. (1997) reported that the inclusion of raw mango seed kernel meal above 10% have been reported to cause a significant decrease in daily weight, feed to gain ratio as well as feed intake of broiler birds. Information on the nutritional potential of mango seed kernel meal as feed ingredient for rabbits is scarce.

This study was designed to evaluate the growth performance and carcass characteristics of growing rabbits fed diets containing processed mango seed kernel meal.

#### **MATERIALS AND METHODS**

#### Location

The experiment was carried out at the Rabbitry unit of the Teaching and Research Farm, Ladoke Akintola University of Technology Ogbomoso Oyo state, Nigeria. The area is located within the derived savannah zone of Nigeria.

#### **Collection and processing of test ingredients**

Mango (Cherry variety), seeds were collected from various dumping sites of major markets within Ogbomoso town. It was cut open manually and the mango kernel removed from each half of the seed. The removed kernels were divided into 2 parts for further processing.

#### Sun drying

One part of the mango seed kernel was sun dried for one week to attain constant weight and milled into sun dried mango seed kernel meal (SMSKM).

#### Parboiling

The second part was parboiled for 5 minutes in water preheated to 100°C, drained, sun dried and milled to form parboiled mango seed kernel meal (PMSKM). Other ingredients were obtained from a reputable feed mill within Ogbomoso town.

#### **Preparation of experimental diets**

Five diets were formulated. Diet 1 was the control diet with no mango seed kernel meal. Diets 2 and 3 contained sun dried mango seed kernel (SMSKM) at 10 and 20% inclusion levels while diets 4 and 5 contained parboiled mango seed kernel meal (PMSKM) at 10 and 20% inclusion levels respectively. The gross composition of the experimental diets is presented in Table 1.

Table 1 - Gross composition of the experimental diets							
Ingradianta		SMS	PMSK	MSKM			
Ingredients	0%	10%	20%	10%	20%		
Maize	49.80	38.88	27.94	38.88	27.94		
Soybean	8.20	9.12	10.06	9.12	10.06		
MSKM	0.00	10.00	20.00	10.00	20.00		
Wheat offal	20.00	20.00	20.00	20.00	20.00		
PKC	16.00	16.00	16.00	16.00	16.00		
Dicalcium Phosphate	2.00	2.00	2.00	2.00	2.00		
Fishmeal (72%)	2.00	2.00	2.00	2.00	2.00		
Limestone	1.00	1.00	1.00	1.00	1.00		
Salt	0.50	0.50	0.50	0.50	0.50		
Premix 1	0.50	0.50	0.50	0.50	0.50		
Total	100.00	100.00	100.00	100.00	100.00		
Calculated analysis							
Protein	16.00	15.89	15.78	16.02	16.04		
Crude fibre	5.19	5.12	5.05	5.13	5.07		
ME(Kcal/kg diet)	2709.74	2549.42	2646.14	2648.45	2644.23		
<sup>1</sup> Vit. A 40,000 iu, Vit. D 800,000.00	iu. Vit. E 8000.00 ju. Vit	K3800.00mg, Vit. B	. 1.200.00mg. Vit.	32 200.00mg, Nia	cin 18.000.00iu.		

<sup>1</sup> Vit. A 40,000 iu, Vit. D 800,000.00 iu, Vit. E 8000.00 iu, Vit K<sub>3</sub>800.00mg, Vit. B, 1,200.00mg, Vit.B2 200.00mg, Niacin 18,000.00iu, calcium pantothenic 4000mg, Biotin 20mg, Vit B6 1600.00mg, Vit. B12 8.0 iu. Folic acid 400.00 mg cholin chloride 120.00 mg, manganese 48,000 mg, Iron 40,000mg, Zinc 32,000 mg, Copper 3,400mg. Iodine 600mg, Cobalt 120mg, Selenium 48mg anti-oxidant 48g



211

#### Animals and management

Thirty 6-8 weeks old crossbred rabbit bucks were used for the experiment. They were randomly assigned to five dietary treatments of six rabbits per treatment in a complete randomized block design. The rabbit were allowed one-week adjustment period during which they were fed with the control diet and given prophylactic treatment of lvomec (tectin) at the 0.2ml per rabbit against endo and ecto-parasites before they were placed on experimental diets.

#### Housing

The rabbits were housed individually in wood-wire cages equipped with earthen feeding and drinking troughs. They were housed under ambient temperature of about 27°C and natural light of about 12hours per day. The house was well ventilated. Daily routine management practices include cleaning of the hutches and surroundings, washing of the feeders and the drinkers, replacement of left over feed with fresh feed and provision of clean water.

#### Feeding

Weighed quantity of feed (120g) divided into two rations of 60g each was fed to the animals twice a day (8.00 am and 3.00 pm) and water was provided *ad-libitum*. The Left overs were weighed daily to determine the feed intake and the record kept for each animal. This was done throughout the experimental period which lasted for 59 days. The feed intake was determined daily as the difference between feed supplied and the orts.

#### Weight changes

Records of live weight changes of each animal were taken by weighing at the beginning of the experiment and at weekly intervals throughout the experiment. Weight gain was determined as the difference between the weight of the previous week and the present week.

#### **Carcass evaluation**

At the end of the experiment, four rabbits randomly selected from each treatment were tagged and fasted over night to reduce their gut contents. After weighing to determine the final live weight, the rabbits were stunned and immediately slaughtered by severing the jugular veins. After evisceration, the organs were removed and weighed. The carcasses were later scalded to remove the fur and the difference between the carcass weight before and after scalding were taken as the fur weight.

#### Laboratory analysis

The standard methods of AOAC (1990) was used to determine the proximate compositions of the test ingredients and the experimental diets.

#### **Statistical analysis**

All the data collected were subjected to two-way analysis of variance (ANOVA) using SPSS computer analytical software according to Field (2000). Duncan's Multiple Range test of the same software was used to separate the means.

#### **RESULTS AND DISCUSSION**

The proximate composition of the test ingredients is presented in Table 2. The SMSKM used in the study contained 5.45, 5.91, 2.25, and 0.89% for crude fat, crude protein, ash and crude fibre respectively; while the PMSKM contained 4.62% crude fat, 7.22% crude protein, 2.69% ash, and 1.0% crude fibre. The PMSKM shows a higher protein of 7.22% compared with SMSKM which had 5.95 % CP.

This is similar to values reported by Faniyi (1997) and El-Alail et al. (1976). This may be an indication that parboiling had positive effect on the protein content of MSKM which is in line with the findings of Arogba (1997) that processing brings about conformational changes of protein molecules and nutrient availability. The moisture content of both SMSKM and PMSKM were similar, an indication that either of the processing methods does not have effect on the moisture percentage and dry matter content of the processed mango seed meal. The ash contents of the test ingredients were similar to values reported by Elegbede and Achoba (1996) but less than that of Faniyi (1997) for parboiled mango seed kernel meal. The crude fibre was however lower than that reported by Faniyi (1997). This may be due to differences in varieties of mango used or the degree of ripeness before processing.

Table 2 - Proximate composition of processed mango seed kernel meal						
Parameters (%)	Sun dried MSKM	Parboiled MSKM				
Crude protein	5.91	7.22				
Ether Extract	5.45	4.62				
Crude fibre	0.89	1.00				
Nitrogen free extract	85.5	84.47				
Ash	2.25	2.69				
Dry matter	93.75	94.06				
MSKM – Mango seed kernel meal						



The performance characteristics of weaner rabbits fed processed mango seed kernel meal is presented in Table 3. There was no significant (P>0.05) difference in the feed intake, weight gain, and feed-to-gain ratio between rabbits fed with SMSKM and PMSKM implying that the pre-treatment methods did not have any effect on these parameters. This agrees with the report of Kareem (2001) who fed albino rat with mango seed kernel meal (MSKM). The results suggest that the PMSKM and SMSKM were well tolerated by the rabbits.

The daily weight gain range of between 12.85 and 14.08g obtained in this study is higher than 10.1g reported by Adama and Nma (2002) when groundnut leaves were fed to rabbits. It is also higher than the range (10.61-11.53g/day) reported by Olabanji et al.2007 who fed sunflower leaf-blood meal based diet to rabbits but similar to 12.00g reported by Omole and Ajayi (1976) who feed dried brewer's grain to rabbits. These imply that the test ingredient is as good as or better than the other non-conventional ingredients used. The weight gain range reported by Agunbiade et al. (1999) was however higher (17.65-18.80g/day) compared with the values obtained in this study. The difference may be as a result of the age of rabbit at the commencement of the experiment, feed quality and environmental factors.

Rabbits used for this study had higher feed intake than those reported by Olabanji et al. (2007). This may be because of the fact that the feeds used for this study were pelleted. The higher feed intakes consequently resulted in better weight gain. The feed-to-gain ratios of between 4.95 and 5.78 observed although higher than the range reported by Adejumo (2002) were however similar to values obtained by lheukwuemere et al. (2002) for rabbits on rice milling waste. This implies that the test ingredients compared favourably with other unconventional ingredient such as rice milling waste, cassava leaf meal and gliricidia leaf meal. Feed cost per kilogram feed reduced significantly (P<0.05) as the inclusion level of MSKM increased implying some cost reduction on the feeds.

#### Table 3 - Performance characteristic of weaner rabbis fed graded levels of SMSKM and PMSKM

		SMS	KM	PMS	SKM		
Parameters	0%	10%	20%	10%	20%	SEM	SL
IW (g)	631.33	632.63	646.36	630.70	631.72	34.49	NS
FLWt (g)	1462.00	139.50	1435.0	1430.0	1390.17	43.71	NS
ADWG (g/day)	14.08	12.91	13.37	13.35	12.85	0.63	NS
AFI (g/day)	71.57	65.37	63.51	67.69	68.64	1.68	NS
FCR	5.27	5.28	4.95	5.15	5.78	0.25	NS
FC/kg feed ( <del>N</del> )	67.95	62.17	53.89	63.17	54.89	0.99	*
FC/Kg wt. gain	357.97	327.96	257.20	325.13	317.20	15.62	*
*=Significant differenc PMSKM=Parboiled mar AFI=Average Feed intak	igo seed kernel meal	SEM=Standard Err	or of means, SL =				

The main effects of processing methods on the performance of weaner rabbits is presented in Table 4. Sun drying or parboiling did not affect (P>0.05) the performance of rabbits in term of weight gain, feed to gain ratio and feed intake. The main effect of inclusion levels of MSKM on the performance of weaner rabbits is also presented in Table 5. The effect of inclusion levels was not significant (P<0.05). This shows that varying the inclusion levels between 10% and 20% did not have effect on the final weight, dressing percentage, feed to gain ratio and feed intake. In addition, the interactions between processing method and inclusion level were significant (P<0.05) thus indicating that the effect of processing methods on the performance of rabbits are independent of the inclusion levels and vice versa.

The carcass characteristics and relative organ weights of weaner rabbits fed graded levels of SMSKM and PMSKM is presented in Table 6. Relative weights of heart, liver, kidney and spleen as well as weights of the head, fur and abdominal fat of rabbits fed with SMSKM and PMSKV were not significantly (P>0.05) different from the control diets. The dressed weight usually expressed as dressing percentage is an indication of value of meat that could be obtained from the animal. The study shows that dressing percentage of the rabbits which ranged from 56.90 to 61.45% were not significantly (P>0.05) different from each other.

Parameters (g)	Control	Sun drying	Parboiling	SEM	SL
Initial wt. (g)	631.33	639.50	631.21	56.72	NS
Final wt. gain (g)	1462.00	1414.70	1410.08	71.40	NS
Total wt. gain/animal (g)	830.67	775.20	778.88	58.22	NS
Av. Gain/day/animal	14.08	13.14	13.20	0.987	NS
Total feed intake (kg)	4.22	3.80	4.02	0.155	NS
Feed gain ratio	5.27	5.11	5.46	0.402	NS
Feed cost/kg feed (N)	67.95	58.03	59.03	0.95	NS
Av. Feed intake/day/rabbit (g)	71.57	64.44	68.16	2.635	NS
Feed cost/kg wt. gain (N)	357.97	292.58	321.17	23.75	NS
Dressing percentage	61.45	56.91	57.35	0.68	NS



#### Table 5 - Main effect of inclusion levels on performance of rabbits fed processed MSKM

Parameters	Control	10%	20%	SEM	SL
Initial wt. (g)	631.33	631.67	639.04	56.72	NS
Final wt. gain (g)	1462.00	1412.25	1412.58	71.40	NS
Total wt. gain/animal (g)	830.67	780.58	773.54	58.22	NS
Av. Gain/day/animal	14.08	13.23	13.11	0.987	NS
Total feed intake (kg)	4.22	3.93	3.90	0.155	NS
Feed gain ratio	5.27	5.21	5.36	0.402	NS
Feed cost/kg feed (₩)	67.95	62.67	54.39	0.95	NS
Av. Feed intake/day/rabbit (g)	71.57	66.53	66.07	2.635	NS
Feed cost/kg wt. gain (N)	357.97	326.55	287.20	23.75	NS
Dressing percentage (%)	61.45	57.14	57.35	0.678	NS

Table 6 - Carcass characteristic and relative organ weights of weaner rabbits fed SMSKM and PMSKM

Parameters		SMSKM		PMSKM			
	0%	10%	20%	10%	20%	SEM	SL
Head (%live eight)	9.16	9.13	9.51	8.92	9.51	0.15	NS
Dressing percentage (%)	61.45	56.90	56.93	57.38	57.31	0.72	NS
Heart	0.40	0.44	0.44	0.40	0.40	0.01	NS
Lung	0.97	1.01	1.07	0.92	1.09	0.04	NS
Kidney	1.00	1.06	1.16	1.01	1.01	0.03	NS
Spleen	0.10	0.13	0.12	0.10	0.10	0.01	NS
Abdominal fat	2.08	1.80	2.07	2.10	2.10	0.18	NS
Liver	4.47	5.11	5.47	4.80	4.80	0.15	NS
Paired testis Wt.	0.30	0.31	0.25	0.26	0.26	0.02	NS
Fur	10.64	16.67	13.82	14.10	14.10	0.98	NS
NS=No Significant difference (F	>0.05), SMSKM	=Sun dried mar	ngo seed kernel	meal, PMSKM=	Parboiled man	go seed kernel	meal, SEM=
Standard Error of means							

Madhusadha et al. (1986) reported that presence of anti-nutritional factors is associated with enlargement of organs like liver and pancreas but Al-Dabagh and Abdulla (1963) remarked that factors like age, diet and body weight affected organ weights. However, Bamgbose et al. (2004) reported that dressed weight and internal organ weight characteristics are veritable indicators of the level of reduction or otherwise of anti-nutritional factors.

There was no enlargement or atrophy of the internal organs beyond normal thus indicating that the rabbits were able to tolerate the test ingredients. Also the higher weight of fur observed from the rabbit fed with MSKM compared to control may be a good indicator for the farmer interested in the fur production. The concern of the farmer is the production cost, the reduction in the feed cost per kilogram and total feed cost observed, showed that rabbits cost of production can be reduced using sun dried or parboiled mango seed kernel.

#### CONCLUSION

It could be concluded that processed mango seed kernel meal holds potential for fattening rabbits as an energy source. The fur production was favoured by the use of mango seed kernel meal. This may also be an additional advantage for those interested in fur production. Therefore SMSKM and PMSKM can be included up to 20% in growing rabbit rations without adverse effect on growth performance and carcass characteristics of growing rabbits. The use of this non-conventional feed ingredient of no direct human value will lead to lower production cost and more revenue will accrue to the farmers thus encouraging them to produce more and ultimately making more animal protein available to the populace.

#### REFERENCES

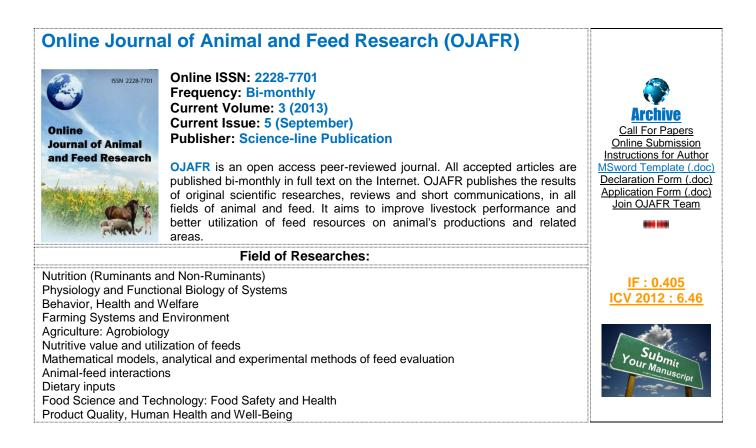
- Adama TZ, Nma YB (2002). An evaluation of feeding value of five types of forages fed to growing rabbits. Journal uf sustainable Trop. Agric. Res. 4: 45-49.
- Adejumo JO (2002). Utilization of different levels of Glmcidia leaf meal by growing rabbits. Proc. Ann. Conf. Anim. Sci. Ass. Nig. (ASAN) September 16-19, University of Agric., Abeokuta, Nig. 98-100.
- Adeyemi O, Onyimonyi AE (2009). Performance of broiler starter birds fed varying dietary levels of Neem (Azadirachta indica) leaf meal. Proceedings of 14th Annual Conf. of Animal Science Association of Nigeria (ASAN) Sept. 14th -17th, LAUTECH Ogbomoso. Nigeria. pp 379-381.
- Agunbiade JA, Adeyemi OA, Fasina OE, Ashorobl BO, Adebanjo MO, Waide OA (1999). Cassava peels and leaves in the diet of rabbits: Effect of perforniar.ee and carcass characteristics. J. Anim. Prod. 26: 29-34.
- Al-Dabagh MA, Abdulla M (1963). Corrector, of sizes and weights of liver and spleen to ages and weight of normal chicks with a note on histology of these organs. Vet. Rec., 75.



- AOAC (1990). Association of Official Analytical Chemists. Official Methods of Analysis, 15th Edition. Washington D.C. pp. 69-88.
- Arogba SS (1997). Physical chemical and functional properties of Nigerian Mango (Mangifera indica) kernel and its processed flour. J SL: Food Agric. 73: 321-328.
- Bamgbose AM, Ogungbenro SD, Obasohan EE, Aruna MB, Oteku IT, Igene UF, Otoikhian CSO, Imasuer JA (2004). Replacement of maize offal/cashew nut for maize in broiler diet. Proc. 29th Ann Conf. of Nig. Society of Anim. Prod. 29:219-221.
- El Alaily HA, Anwar A, El Banna I (1996). Mango seed kernel as an energy source for chicks. Br. Poult. Sci. 17:129-133.
- Elegbede JA and Achoba II (1996). Nutritional composition of Mango seed kernel from Nigeria Journal of food Biolochemistry, 19(5): 395-398.
- Faniyi GF (1997). Effect of including rarrciled n:ango seed kernelmeal in broiler starter. Journal of Proffesional Teachertrainers (JOPTET). 2 (1): 62-68.
- Farinu GO, Odunsi AA and Togun VA (1999). Effect of varying levels of mango-seed kernel meal on growth performance, nutrient digestibility and blood components of weaner Rabbits. Tropical Journal of animal sci. 3: 119-125.
- Field A (2000). Discovering statistics using SPSS for windows SAGE publication, London. 2: 44-322.
- Garcia G, Galvez JF, de Bias JC (1993). Effect of substitution of sugar beet pulp for barley in diets for finishing Rabbits on growth performance and on energy and Nitrogen efficiency. J. Anim. Sci. 71(7): 1823-1830.
- Iheakwumere FC, Onyekwere M, Nwoche G, Saulawa LA (2002). Evaluation of growth performance, blood mineral profile and carcass characteristics of weaner rabbits fed rice milling waste. Journal of sustainable Trap. Agric. Res. 4: 61-66.
- Isikwenu JO, Akpodiete SI, Omeje GO, Okagbare (2010). The effects of replacing groundnut cake with ureatreated and fermented brewer's dried grains on nutrient digestibility, retention and carcas characteristic of broiler finishers. Nig. J. Anim. Prod., 37: 1-12.
- Kareem SK (2001). Response of albino rats to dietary level of mango cake. J. Agric. Res.and Dev. pp 31-38.
- Aknitola EO, Kehinde AS, Abu OA, Tewe OO, (1999). Performance and Economy ofproduction of Growing Pigs Fed Whole Cassava plant based diet in the tropics. Tropical Animal Production Investigation 2: 181-186.
- Madhusadhan KT, Ranesh HP, Ogawa T, Sasoka K, Singh N (1986). Detoxification of commercial linseed meal for use in broiler ration. Poult. Sci., 65:164-171.
- Mathew UD, Tegbe TSB, Omage JJ, Adeyinka IA (2010). The effect of duration of cooking pigeon pea (Cajanus cajan) seeds or the performance and carcass characteristics of broiler chicks. Nig. J. Arm. Prod. 37(I):13-24.
- Morton J1 (1987). Mango In: Fruit of warm climates. www. Horticulture world. Net/botany-ta.
- Odunsi AA, Farinu GO (1997). Assessment of Nigerian mango (Mangifera indica) seed-kernel as a substitute for maize in finishing broiler diets. Ind. J. Anim. Sci., 67 (7): 605-607.
- Olabanji RO, Farmu GO, Akinlade JA, Ojebiyi OO (2007). Growth performance, organ characteristics and carcass quality of weaner rabbits fed different levels of wild sunflower (Tithonia diversifolia Hemsl A. Gray) leaf- blood meal mixture. Int. J. Agri. Res., 2(12): 1014-1021.
- Omole TA, Ajayi TA (1976). Evaluation of brewers' dried grain in the diet of growing rabbit. Nutritional Report Int. 13(4): 3-3S.
- Osei SA, Asiamah M, Atuahene CC (1990). Effects of fermented cassava peel meal on performance of layers. Anim. Feed Sci. Technol. 29(3-4): 295-301.
- Tewe OO (1988). Recent trend in the utilization of agro-industrial by-products and crop residues in nonruminant feeding. The green (Akinbote, H.L. Chief Ed). 6: 9-12.



### **※ Authors Instruction** for Online Journal of Animal and Feed Research (OJAFR)



### Instructions for Author



Manuscripts as Original Research Paper, Short Communication, Case Report and Review or Mini-Reviews are invited for rapid peer-review publishing in **Online Journal of Animal and Feed Research (OJAFR)**.

Papers can be in any relevant fields of Animal Sciences (Animal Nutrition, Physiology, Reproduction, Genetics and Breeding, Behavior, Health, Husbandry and its economic, Animal products and Veterinary medicines of domestic animals) and relative topics. The journal does encourage papers with emphasis on the nutritive value and utilization of feeds that is depended to methods of Improvement, Assessment, Conserving and Processing feeds, Agronomic and climatic factors, Metabolic, Production, Reproduction and Health responses to dietary inputs (e.g., Feeds, Feed Additives, Specific Feed Components, Mycotoxins).

Also, Mathematical models relating directly to animal-feed interactions, Analytical and experimental methods for Feed Evaluation as well as Animal Production studies with a focus on Animal Nutrition that do have link to a feed (Food Science and Technology) are acceptable relative topics for OJAFR.

All manuscripts must be submitted in English and will be evaluated in a totally confidential and impartial way. Submission of a manuscript to the OJAFR implies that:

- 1. Submitted work has not been previously published and is not being submitted for publication elsewhere;
- 2. All authors have approved the submission and have obtained permission for publish work.
- Researchers have proper regard for conservation and animal welfare considerations. Attention is drawn to the <u>'Guidelines</u> for the <u>Treatment of Animals in Research and Teaching</u>'. Any possible adverse consequences of the work for populations or individual organisms must be weighed against the possible gains in knowledge and its practical applications.

The manuscript and other correspondence should be sent preferentially online by **OJAFR** <u>Manuscript</u> <u>Submission</u> <u>Portal</u> or by e-mails: <u>editors@ojafr.ir</u> or <u>editorojafr@gmail.com</u>.

#### **PRESENTATION OF THE ARTICLE**

#### Main Format:

First page of the manuscripts must be properly identified by the title and the name(s) of the author(s). It should be typed in Times New Roman (font sizes: 17pt in capitalization for the title, 10pt for the section headings in the body of the text and the main text, double spaced, in A4 format with 2cm margins. All pages and lines of the main text should be numbered consecutively throughout the manuscript. The manuscript must be saved in a .doc format, (not .docx files). Abbreviations in the article title are not allowed.

Manuscripts should be arranged in the following order:

- a. TITLE (brief, attractive and targeted);
- b. Name(s) and Affiliation(s) of author(s) (including post code) and corresponding E-mail;
- c. ABSTRACT;
- d. Key words (separate by semicolons; or comma,);
- e. Abbreviations (used in the manuscript);
- f. INTRODUCTION:
- g. MATERIALS AND METHODS;
- h. RESULTS;
- i. DISCUSSION;
- j. CONCLUSION;
- k. Acknowledgements (if there are any);
- 1. REFERENCES:
- m. Tables;
- n. Figure captions;
- o. Figures;

Results and Discussion can be presented jointly if preferred.

Discussion and Conclusion can be presented jointly if preferred.

#### **Article Sections Format:**

Title should be a brief phrase describing the contents of the paper. The Title Page should include the author(s)'s full names and affiliations, the name of the corresponding author along with phone and e-mail information. Present address (es) of author(s) should appear as a footnote.

Abstract should be informative and completely self-explanatory, briefly present the topic, state the scope of the experiments, indicate significant data, and point out major findings and conclusions. The abstract should be 150 to 300 words in length. Complete sentences, active verbs, and the third person should be used, and the abstract should be written in the past tense. Standard nomenclature should be used and abbreviations should be avoided. No literature should be cited. Following the abstract, about 3 to 10 key words that will provide indexing references should be listed.

Introduction should provide a clear statement of the problem, the relevant literature on the subject, and the proposed approach or solution. It should be understandable to colleagues from a broad range of scientific disciplines.

Materials and Methods should be complete enough to allow experiments to be reproduced. However, only truly new procedures should be described in detail; previously published procedures should be cited, and important modifications of published procedures should be mentioned briefly. Capitalize trade names and include the manufacturer's name and address. Subheadings should be used. Methods in general use need not be described in detail.

Results should be presented with clarity and precision. The results should be written in the past tense when describing findings in the author(s)'s experiments. Previously published findings should be written in the present tense. Results should be explained, but largely without referring to the literature. Discussion, speculation and detailed interpretation of data should not be included in the results but should be put into the discussion section.

Discussion should interpret the findings in view of the results obtained in this and in past studies on this topic. State the conclusions in a few sentences at the end of the paper. The Results and Discussion sections can include subheadings, and when appropriate, both sections can be combined.

Conclusion can be presented jointly if preferred.

Acknowledgments of persons, grants, funds, etc should be brief.

Tables should be kept to a minimum and be designed to be as simple as possible. Tables are to be typed double-spaced throughout. including headings and footnotes. Each table should be on a separate page, numbered consecutively in Arabic numerals and supplied with a heading and a legend. Tables should be self-explanatory without reference to the text. The details of the methods used in the experiments should preferably be described in the legend instead of in the text. The same data should not be presented in both table and graph forms or repeated in the text.

Figure legends should be typed in numerical order on a separate sheet. Graphics should be prepared using applications capable of generating high resolution GIF, TIFF, JPEG or PowerPoint before pasting in the Microsoft Word manuscript file. Use Arabic numerals to designate figures and upper case letters for their parts (Figure 1). Begin each legend with a title and include sufficient description so that the figure is understandable without reading the text of the manuscript. Information given in legends should not be repeated in the text.

**References:** 

- 1. All references to publications made in the text should be presented in a list with their full bibliographical description.
- In the text, a reference identified by means of an author's name should be followed by the date of the reference in 2. parentheses. When there are more than two authors, only the first author's surename should be mentioned, followed by 'et

al'. In the event that an author cited has had two or more works published during the same year, the reference, both in the text and in the reference list, should be identified by a lower case letter like 'a' and 'b' after the date to distinguish the works.

- 3. References in the text should be arranged chronologically (e.g. Kelebeni, 1983; Usman and Smith, 1992 and Agindotan et al., 2003). The list of references should be arranged alphabetically on author's surnames, and chronologically per author. If an author's name in the list is also mentioned with co-authors, the following order should be used: Publications of the single author, arranged according to publication dates publications of the same author with one co-author publications of the author with more than one co-author. Publications by the same author(s) in the same year should be listed as 1992a, l992b,etc.
- 4. Names of authors and title of journals, published in non-latin alphabets should be transliterated in English.
- 5. A sample of standard reference is " 1th Author surname A, 2th Author surname B, 3th Author surname C. 2013. Article title should be regular and 7 pt . Online J. Anim. Feed Res., Add No. of Volume (Add No. of Issue): 00-00."
- 6. Both full or abbreviated journal title types are acceptable in references.

#### - Examples (at the text):

Abayomi (2000), Agindotan et al. (2003), (Kelebeni, 1983), (Usman and Smith, 1992), (Chege, 1998; Chukwura, 1987a,b; Tijani, 1993,1995), (Kumasi et al., 2001).

#### -- Examples (at References section):

#### a) For journal:

Lucy MC (2000). Regulation of ovarian follicular growth by somatotropin and insulin- like growth factors in cattle. Journal of Dairy Science, 83: 1635-1647.

Kareem SK (2001). Response of albino rats to dietary level of mango cake. J. Agric. Res.Dev. pp 31-38.

Chikere CB, Omoni VT and Chikere BO (2008). Distribution of potential nosocomial pathogens in a hospital environment. African Journal of Biotechnology. 7: 3535-3539.

#### b) For symposia reports and abstracts:

Cruz EM, Almatar S, Aludul EK and Al-Yaqout A (2000). Preliminary Studies on the Performance and Feeding Behaviour of Silver Pomfret (Pampus argentens euphrasen) Fingerlings fed with Commercial Feed and Reared in Fibreglass Tanks. Asian Fisheries Society Manila, Philippine 13: 191-199.

#### c) For edited symposia, special issues, etc., published in a journal:

Korevaar, H., 1992. The nitrogen balance on intensive Dutch dairy farms: a review. In: A. A. Jongebreur et al. (Editors), Effects of Cattle and Pig Production Systems on the Environment: Livestock Production Science. 31: 17-27.

#### d) For books:

AOAC (1990). Association of Official Analytical Chemists. Official Methods of Analysis, 15th Edition. Washington D.C. pp. 69-88. Pelczar JR, Harley JP, Klein DA (1993). Microbiology: Concepts and Applications. McGraw-Hill Inc., New York, pp. 591-603.

#### e) Books, containing sections written by different authors:

Kunev, M., 1979. Pig Fattening. In: A. Alexiev (Editor), Farm Animal Feeding. Vol. III. Feeding of Different Animal Species, Zemizdat, Sofia, p. 233-243 (Bg).

In referring to a personal communication the two words are followed by the year, e.g. (Brown, J. M., personal communication, 1982). In this case initials are given in the text.

#### Formulae, numbers and symbols

- 1. Typewritten formulae are preferred. Subscripts and superscripts are important. Check disparities between zero (0) and the letter 0, and between one (1) and the letter I.
- 2. Describe all symbols immediately after the equation in which they are first used.
- 3. For simple fractions, use the solidus (/), e.g. 10 /38.
- 4. Equations should be presented into parentheses on the right-hand side, in tandem.
- 5. Levels of statistical significance which can be used without further explanations are \*P < 0.05, \*\*P < 0.01, and \*\*\*P < 0.001.
- 6. In the English articles, a decimal point should be used instead of a decimal comma.
- 7. In chemical formulae, valence of ions should be given, e.g. Ca2+ and CO32-, not as Ca++ or CO3.
- 8. Numbers up to 10 should be written in the text by words. Numbers above 1000 are recommended to be given as 10 powered x.
- Greek letters should be explained in the margins with their names as follows: Aα alpha, Bβ beta, Γγ gamma, Δδ delta, Eε epsilon, Zζ zeta, Hη eta, Θθ theta, Iι iota, Κκ kappa, Λλ lambda, Mμ mu, Nv nu, Ξξ xi, Oo omicron, Ππ pi, Pρ rho, Σσ sigma, Ττ tau, Yυ ipsilon, Φφ phi, Xχ chi, Ψψ psi, Ωω omega.

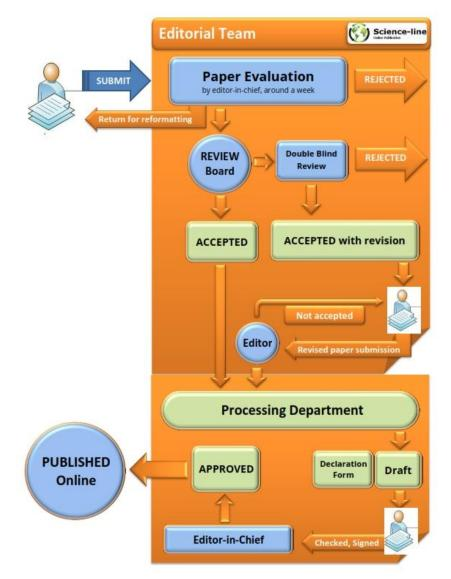
#### Article Review Process and Proof

Firstly, all manuscripts will be checked by <u>Docol©c</u>, a plagiarism finding tool. An double blind reviewing model is used by OJAFR for non-plagiarized papers. The manuscript is reviewed and edited by two reviewers selected by section editor (SE) or deputy SE of OJAFR, who are research workers specializing in the relevant field of study. Also, a reviewer result form is filled by reviewer to guide authors. One unfavourable review means that the paper will not be published. After review and editing the article, a final formatted proof is sent to the corresponding author once again to apply all suggested corrections durring the article process. The editor who received the final revisions from the corresponding authors shall not be hold responsible for any mistakes shown in the final publication.

#### Declaration

After manuscript accepted for publication, a <u>declaration form</u> will be sent to the corresponding author who that is responsible to coauthors' agreements to publication of submitted work in OJAFR after any amendments arising from the peer review.

#### Paper Submission Flow:



#### **Charges to Authors**

No peer-reviewing charges are required for manuscripts submitted to the OJAFR. But, there is a \$75 fee for the processing of each primary accepted paper after an extensive review via <u>Docol©c</u>. Papers cannot move forward in the editing process until the submission fee has been received. Authors are able to pay the processing fee during the submission process using a credit card. Payment can also be made by <u>PayPal</u> or <u>MoneyGram</u>. Bank to bank transfers are accepted.

The submission fee will be waived for invited authors, authors of hot papers, and corresponding authors who are editorial board members of the Online Journal of Animal and Feed Research (OJAFR). The Journal will consider requests to waive the fee for cases of financial hardship (for high quality manuscripts and upon acceptance for publication). Requests for waiver of the submission fee must be submitted via individual cover letter by the corresponding author and cosigned by an appropriate institutional official to verify that no institutional or grant funds are available for the payment of the fee. Letters including the manuscript title and manuscript ID number should be sent to: editors@ojafr.ir or administrator@science-line.com. It is expected that waiver requests will be processed and authors will be notified within one business day.

#### **Submission Preparation Checklist**

Authors are required to check off their submission's compliance with all of the following items, and submissions may be returned to authors that do not adhere to the following guidelines.

- The submission has not been previously published, nor is it before another journal for consideration (or an explanation has been provided in Comments to the Editor).
- The submission file is in Microsoft Word, RTF, or PDF document file format.
- Where available, URLs for the references have been provided.
- The text is single-spaced; uses a 12-point font; and all illustrations, figures, and tables are placed within the text at the appropriate points, rather than at the end.
- The text adheres to the stylistic and bibliographic requirements outlined in the Author Guidelines.

#### **Copyright Notice**

Scienceline Press apply the Creative Commons Attribution NonCommercial 3.0 License (CC BY-NC 3.0) to all manuscripts to be published.

An Open Access Publication is one that meets the following two conditions:

1. The author(s) and copyright holder(s) grant(s) to all users a free, irrevocable, worldwide, perpetual right of access to, and a license to copy, use, distribute, transmit and display the work publicly and to make and distribute derivative works, in any digital medium for any responsible purpose, subject to proper attribution of authorship, as well as the right to make small numbers of printed copies for their personal use.

2. A complete version of the work and all supplemental materials, including a copy of the permission as stated above, in a suitable standard electronic format is deposited immediately upon initial publication in at least one online repository that is supported by an academic institution, scholarly society, government agency, or other well-established organization that seeks to enable open access, unrestricted distribution, interoperability, and long-term archiving.

Authors who publish with this journal agree to the following terms: 1. Authors retain copyright and grant the journal right of first publication with the work simultaneously licensed under a Creative Commons Attribution License that allows others to share the work with an acknowledgement of the work's authorship and initial publication in this journal. 2. Authors are able to enter into separate, additional contractual arrangements for the non-exclusive distribution of the journal's published version of the work (e.g., post it to an institutional repository or publish it in a book), with an acknowledgement of its initial publication in this journal. 3. Authors are permitted and encouraged to post their work online (e.g., in institutional repositories or on their website) prior to and during the submission process, as it can lead to productive exchanges, as well as earlier and greater citation of published work.

#### **Privacy Statement**

Privacy is an important concern for users of Scienceline journals. Below you will find our policy for protecting users' personal information. Registration on our website is optional and voluntary. Browsing and viewing articles on our website does not require any personal information to be submitted from users. Nor do these functions require the user's browser to be set to accept cookies. Some other aspects of our services published on our website do require the use of cookies, and the supply of information such as name, email etc. This is necessary for security reasons and also for us to be able to assure standards of scientific integrity. Users may submit further personal information (e.g. details of research areas of interest) in order to take advantage of present and future personalization facilities on our website. Registrants may decline to provide the information requested. They should be advised, however, that Scienceline Press may be unable to deliver its services unless at least the information necessary for security and identification purposes is provided. In order to offer the best possible service to users, Scienceline Press tracks the patterns of usage of pages on the site. This enables us to identify the most popular articles and services. Where users have provided details of their research areas of interest, this information can be correlated, helping Scienceline Press to provide a useful service for scientists, offering them the most relevant information based on their areas of interest. User information will only be shared with third parties with the explicit consent of the user. Publishing a scientific manuscript is inherently a public (as opposed to anonymous) process. The name of all authors and e-mail address of corresponding authors of a manuscript will be available to users. These details are made available in this way purely to facilitate scientific communication. Collecting these e-mail addresses for commercial use is not allowed, nor will Scienceline Press itself send unsolicited e-mail to authors, unless it directly concerns the paper they have published on Scienceline Press journals. Scienceline Press reserves the right to disclose members' personal information if required to do so by law, or in the good faith and belief that such action is reasonably necessary to comply with legal process, respond to claims, or protect the rights, property or safety of Scienceline Press, employees or members.



# **Online Journal of Animal and Feed Research (OJAFR)**

ISSN: 2228-7701

http://www.ojafr.ir

### © 2013 Scienceline Publishing Corporation

http://www.science-line.com/index/



#### Welcome to Science-Line Publication

The Science-line is a reporter of knowledge and research, is being run by a team of professionals from all corners of the world, and takes aims to help scientists and researchers across the glob. The Recent Original Research Paper, Review, Short Communication and important Case Reports are invited for rapid peer-review publishing in the journals listed below:

